Needle Valve



SPIR STAR needle valves are made to the highest quality standards and thus achieve high safety and a long service life even when used in difficult operating conditions.

The valves can be used with both gaseous and liquid media and can be opened and/or closed in 4 $\frac{1}{2}$ turns.

In this connection, we would like to emphasize that SPIR STAR AG can also offer quick-opening needle valves for which a mere $I^{3/4}$ turns are needed for opening and/or closing.

In addition, all SPIR STAR needle valves allow flow in all directions.

Their innovative design reduces vibrations, which eliminates the necessity of an external clamp to fasten the stem. The valves are also provided with relief holes.

The marking on the valves allows them to be traced at any time. In addition, the SPIR STAR needle valves are supplied including collar + gland nut.

Besides hand-operated needle valves SPIR STAR AG also offers pneumatically operated needle valves.

Technical data:

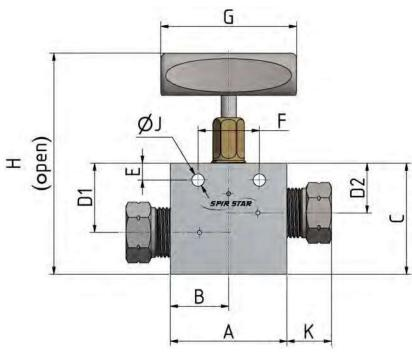
Thread Types:	High-Pressure, Medium-Pressure and NPT
Valve Types:	2-Way Straight Valves, 2-Way Angle Valves, 3-Way Valves (Two inlets under pressure / one linltet under pressure), 3-Way/2-Stem Valves Valves with replaceable seat
Material:	Body: 316 Stainless Steel Stem: 17-4PH Sealing: Glas filled Teflon
Max. Working Pressure:	4.140 bar // 60.000 psi
Temperature:	NPT : -18°C to +204°C HP/MP: -17°C to +315°C

Specials:

- extreme temperatures
- ultra high pressure valves up to 100.000 psi
- special materials
- pneumatic valves

High-Pressure



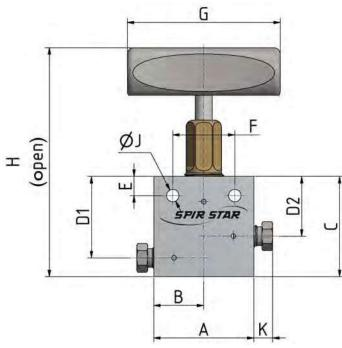


Part Number	Thread	Tube Thread	Screw-in Thread	Orifice		Repair	Suitable
	Description			mm inch		Kit	Tubing
	<u></u>		Working pressure 2.07	70 bar / 30.0	00 psi		
SS-NVHF4-30K	HF4	I/4"x28UNF LH	9/16"x18UNF	2,362	0,093	RK-NV-30K	TU-HP4-60K
SS-NVHF6-30K	HF6	3/8"x24UNF LH	3/4"-16UNF	3,175	0,125	RK-NV-30K	TU-HP6-60K
SS-NVHF9-30K	HF9	9/16"x18UNF LH	I-1/8"x12UNF	3,175	0,125	RK-NV-30K	TU-HP9-60K
			Working pressure 4.14	40 bar / 60.0	00 psi		
SS-NVHF4-60K	HF4	1/4"x28UNF LH	9/16"×18UNF	1,575	0,062	RK-NV-60K	TU-HP4-60K
SS-NVHF6-60K	HF6	3/8"x24UNF LH	3/4"-16UNF	1,575	0,062	RK-NV-60K	TU-HP6-60K
SS-NVHF9-60K	HF9	9/16"x18UNF LH	I-1/8"x12UNF	1,575	0,062	RK-NV-60K	TU-HP9-60K

Part Number	Unit		Dimensions											
		Α	В	С	DI	D2	E	F	G	Н	I	J	K	L
SS-NVHF4-30K	mm	50,80	25,40	50,80	38,10	28,45	9,65	35,05	76,20	120,40	-	7,11	14,99	25,40
	inch	2,00	I,00	2,00	1,50	1,12	0,38	1,38	3,00	4,74	-	0,28	0,59	1,00
SS-NVHF4-60K	mm	50,80	25, 4 0	53,85	42,93	33,27	9,65	35,05	76,20	124,21	-	7,11	14,99	25, 4 0
	inch	2,00	1,00	2,12	1,69	1,31	0,38	1,38	3,00	4,89	-	0,28	0,59	1,00
SS-NVHF6-30K	mm	50,80	25,40	50,80	38,10	28,45	9,65	35,05	76,20	120,40	-	7,11	18,29	25,40
	inch	2,00	I,00	2,00	1,50	1,12	0,38	1,38	3,00	4,74	-	0,28	0,72	1,00
SS-NVHF6-60K	mm	50,80	25,40	57,15	42,93	33,27	9,65	35,05	76,20	127,51	-	7,11	18,29	25,40
	inch	2,00	1,00	2,25	1,69	1,31	0,38	1,38	3,00	5,02	-	0,28	0,72	1,00
SS-NVHF9-30K	mm	66,55	33,27	62,00	39,62	28,45	9,65	35,05	76,20	131,60	-	7,11	25,40	38,10
	inch	2,62	1,31	2,44	1,56	1,12	0,38	1,38	3,00	5,18	-	0,28	1,00	I,50
SS-NVHF9-60K	mm	66,55	33,27	63,50	44,45	33,27	9,65	35,05	76,20	133,86	-	7,11	25,40	38,10
	inch	2,62	1,31	2,50	1,75	1,31	0,38	1,38	3,00	5,27	-	0,28	1,00	1,50

Medium-Pressure



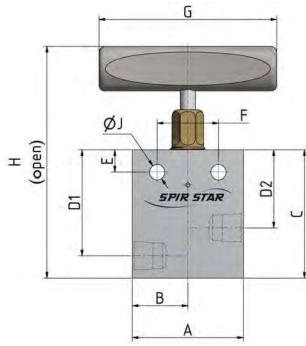


Part Number	Thread	Tube Thread	Screw-in Thread	Orifice		Repair	Suitable
	Description			mm inch		Kit	Tubing
			Working pressure 1.38	0 bar / 20.0	00 psi		
SS-NVMF4-20K	MF4	1/4"x28UNF LH	7/16"-20UNF	3,175	0,125	RK-NVMF4/MF6/NF4	TU-MP4-20K
SS-NVMF6-20K	MF6	3/8"x24UNF LH	9/16"x18UNF	5,080	0,200	RK-NVMF4/MF6/NF4	TU-MP6-20K
SS-NVMF9-20K	MF9	9/16"x18UNF LH	13/16"-16UNF	7,925	0,312	RK-NVNF8/NF6/MF9	TU-MP9-20K
SS-NVMF12-20K	MFI2	3/4"×16UNF LH	3/4"x14NPSM	11,125	0,438	RK-NVI2	TU-MP12-20K
SS-NVMF16-20K	MF16	I"x14UNF LH	1-3/8"×12UNF	14,275	0,562	RK-NVI6	TU-MP16-20K

Part Number	Unit		Dimensions											
		Α	В	С	DI	D2	E	F	G	Н	I	J	K	L
SS-NVMF4-20K	mm	50,80	25,40	50,80	41,40	30,23	9,65	31,50	76,20	122,94	-	6,35	9,65	25,40
	inch	2,00	I,00	2,00	I,63	1,19	0,38	1,24	3,00	4,84	-	0,25	0,38	1,00
SS-NVMF6-20K	mm	50,80	25, 4 0	50,80	41,40	30,23	9,65	31,50	76,20	122,94	-	6,35	12,19	25,40
	inch	2,00	1,00	2,00	1,63	1,19	0,38	1,24	3,00	4,84	-	0,25	0,48	1,00
SS-NVMF9-20K	mm	63,50	31,75	73,15	60,45	44,45	12,70	35,05	102,00	138,68	-	8,64	17,27	25,40
	inch	2,50	1,25	2,88	2,38	1,75	0,50	1,38	4,02	5,46	-	0,34	0,68	1,00
SS-NVMF12-20K	mm	76,20	38,10	95,25	76,20	57,15	15,75	44,45	204,98	179,58	-	11,18	14,99	35,05
	inch	3,00	1,50	3,75	3,00	2,25	0,62	1,75	8,07	7,07	-	0,44	0,59	1,38
SS-NVMF16-20K	mm	104,65	52,32	120,65	95,25	71,63	28,45	63,50	261,37	227,58	-	14,22	18,80	44,45
	inch	4,12	2,06	4,75	3,75	2,82	1,12	2,50	10,29	8,96	-	0,56	0,74	1,75





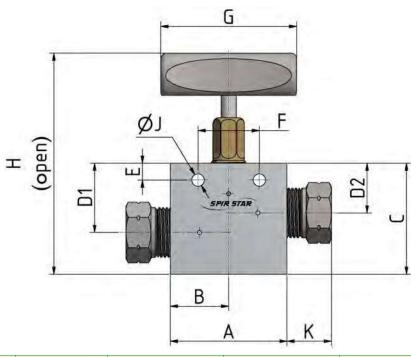


Part Number	Thread	Tube Thread	Screw-in Thread	Orifice		Repair	Suitable
	Description			mm inch		Kit	Tubing
			Working pressure 1.03	55 bar / 15.0	00 psi		
SS-NVNF4-15K	NF4		1/4"	6,400	0,252	RK-NVMF4/MF6/NF4	
SS-NVNF6-15K	NF6		3/8"	7,900	0,311	RK-NVNF8/NF6/MF9	
SS-NVNF8-15K	NF8		1/2"	7,900	0,311	RK-NVNF8/NF6/MF9	
Dant Number	Lluia			D:	!		

Part Number	Unit		Dimensions											
		Α	В	С	DI	D2	E	F	G	Н		J	K	L
SS-NVNF4-15K	mm	50,80	25,40	50,80	41,28	30,20	9,70	31,50	76,20	123,00	-	6,40	-	25,40
	inch	2,00	1,00	2,00	1,63	1,19	0,38	1,24	3,00	4,84	-	0,25	-	1,00
SS-NVNF6-15K	mm	63,50	31,80	73,20	60,40	44,50	12,70	35,00	102,00	139,00	-	8,70	-	25,40
	inch	2,50	1,25	2,88	2,38	1,75	0,50	1,38	4,02	5,47	-	0,34	-	1,00
SS-NVNF8-15K	mm	63,50	31,80	76,20	60,40	44,50	12,70	35,00	102,00	142,00	-	8,70	-	31,60
	inch	2,50	1,25	3,00	2,38	1,75	0,50	1,38	4,02	5,59	-	0,34	-	1,24

High-Pressure



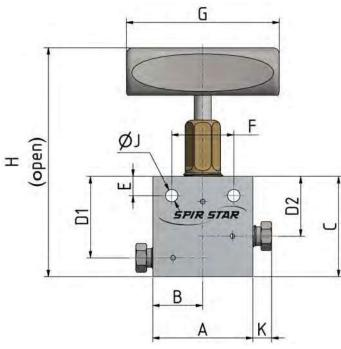


Part Number	Thread	Tube Thread	Screw-in Thread	Orifice		Repair	Suitable
	Description			mm	inch	Kit	Tubing
			Working pressure 2.07	70 bar / 30.0	00 psi		
SS-NVHF4-30K-QT	HF4	I/4"x28UNF LH	9/16"x18UNF	2,362	0,093	RK-NV-30K-QT	TU-HP4-60K
SS-NVHF6-30K-QT	HF6	3/8"x24UNF LH	3/4"-16UNF	3,175	0,125	RK-NV-30K-QT	TU-HP6-60K
SS-NVHF9-30K-QT	HF9	9/16"x18UNF LH	I-1/8"x12UNF	3,175	0,125	RK-NV-30K-QT	TU-HP9-60K
			Working pressure 4.14	40 bar / 60.0	00 psi		
SS-NVHF4-60K-QT	HF4	1/4"x28UNF LH	9/16"×18UNF	1,600	0,063	RK-NV-60K-QT	TU-HP4-60K
SS-NVHF6-60K-QT	HF6	3/8"x24UNF LH	3/4"-16UNF	1,600	0,063	RK-NV-60K-QT	TU-HP6-60K
SS-NVHF9-60K-QT	HF9	9/16"x18UNF LH	I-1/8"x12UNF	1,600	0,063	RK-NV-60K-QT	TU-HP9-60K

Part Number	Unit		Dimensions											
		Α	В	С	DI	D2	E	F	G	Н	1	J	K	L
SS-NVHF4-30K-QT	mm	50,80	25,40	50,80	38,10	28,45	9,65	35,05	76,20	120,40	-	7,11	14,99	25,40
	inch	2,00	1,00	2,00	1,50	1,12	0,38	1,38	3,00	4,74	-	0,28	0,59	1,00
SS-NVHF4-60K-QT	mm	50,80	25, 4 0	53,85	42,93	33,27	9,65	35,05	76,20	124,21	-	7,11	14,99	25, 4 0
	inch	2,00	1,00	2,12	1,69	1,31	0,38	1,38	3,00	4,89	-	0,28	0,59	1,00
SS-NVHF6-30K-QT	mm	50,80	25,40	50,80	38,10	28,45	9,65	35,05	76,20	120,40	-	7,11	18,29	25,40
	inch	2,00	1,00	2,00	I,50	1,12	0,38	1,38	3,00	4,74	-	0,28	0,72	1,00
SS-NVHF6-60K-QT	mm	50,80	25,40	57,15	42,93	33,27	9,65	35,05	76,20	127,51	-	7,11	18,29	25,40
	inch	2,00	1,00	2,25	1,69	1,31	0,38	1,38	3,00	5,02	-	0,28	0,72	1,00
SS-NVHF9-30K-QT	mm	66,55	33,27	62,00	39,62	28,45	9,65	35,05	76,20	131,60	-	7,11	25,40	38,10
	inch	2,62	1,31	2,44	I,56	1,12	0,38	1,38	3,00	5,18	-	0,28	1,00	1,50
SS-NVHF9-60K-QT	mm	66,55	33,27	63,50	44,45	33,27	9,65	35,05	76,20	133,86	-	7,11	25,40	38,10
	inch	2,62	1,31	2,50	1,75	1,31	0,38	1,38	3,00	5,27	-	0,28	1,00	1,50

Medium-Pressure



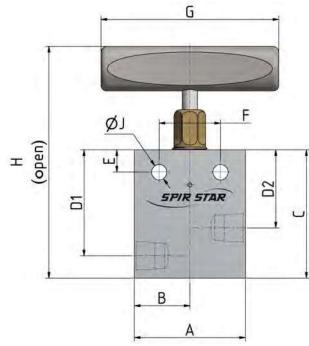


Part Number	Thread	Tube Thread	Screw-in Thread	Orifice		Repair	Suitable
	Description			mm inch		Kit	Tubing
			Working pressure 1.38	0 bar / 20.0	00 psi		
SS-NVMF4-20K-QT	MF4	I/4"x28UNF LH	7/16"-20UNF	3,175	0,125	RK-NVMF4/MF6/NF4-QT	TU-MP4-20K
SS-NVMF6-20K-QT	MF6	3/8"x24UNF LH	9/16"x18UNF	5,080	0,200	RK-NVMF4/MF6/NF4-QT	TU-MP6-20K
SS-NVMF9-20K-QT	MF9	9/16"x18UNF LH	13/16"-16UNF	7,925	0,312	RK-NVNF8/NF6/MF9-QT	TU-MP9-20K

Part Number	Unit						ļ	Dimension	s					
		Α	В	С	DI	D2	E	F	G	Н		J	K	L
SS-NVMF4-20K-QT	mm	50,80	25,40	50,80	41,40	30,23	9,65	31,50	76,20	122,94	-	6,35	9,65	25,40
	inch	2,00	1,00	2,00	1,63	1,19	0,38	1,24	3,00	4,84	-	0,25	0,38	1,00
SS-NVMF6-20K-QT	mm	50,80	25,40	50,80	41,40	30,23	9,65	31,50	76,20	122,94	-	6,35	12,19	25,40
	inch	2,00	I,00	2,00	I,63	1,19	0,38	1,24	3,00	4,84	-	0,25	0,48	1,00
SS-NVMF9-20K-QT	mm	63,50	31,75	73,15	60,45	44,45	12,70	35,05	102,00	138,68	-	8,64	17,27	25,40
	inch	2,50	1,25	2,88	2,38	1,75	0,50	1,38	4,02	5,46	-	0,34	0,68	1,00





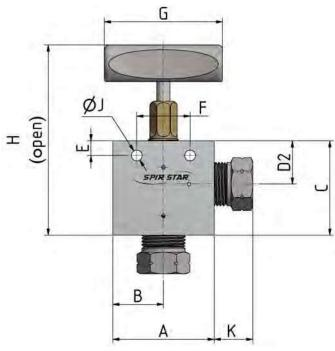


Part Number	Thread	Tube Thread	Screw-in Thread	Orifice		Repair	Suitable
	Description			mm inch		Kit	Tubing
			Working pressure 1.03	55 bar / 15.0	00 psi		
SS-NVNF4-15K-QT	NF4		1/4"	6,400	0,252	RK-NVMF4/MF6/NF4-QT	
SS-NVNF6-15K-QT	NF6		3/8"	7,900	0,311	RK-NVNF8/NF6/MF9-QT	
SS-NVNF8-15K-QT	NF8		1/2"	7,900	0,311	RK-NVNF8/NF6/MF9-QT	

Part Number	Unit				0,80 41,28 30,20 9,70 31,50 76,20 123,00 - 6,40 - 25,4 2,00 1,63 1,19 0,38 1,24 3,00 4,84 - 0,25 - 1,0 (3,20 60,40 44,50 12,70 35,00 102,00 139,00 - 8,70 - 25,4									
		Α	В	С	DI	D2	E	F	G	Н		J	K	L
SS-NVNF4-I5K-QT	mm	50,80	25,40	50,80	41,28	30,20	9,70	31,50	76,20	123,00	-	6,40	-	25,40
	inch	2,00	I,00	2,00	1,63	1,19	0,38	1,24	3,00	4,84	-	0,25	-	1,00
SS-NVNF6-15K-QT	mm	63,50	31,80	73,20	60,40	44,50	12,70	35,00	102,00	139,00	-	8,70	-	25,40
	inch	2,50	1,25	2,88	2,38	1,75	0,50	1,38	4,02	5,47	-	0,34	-	1,00
SS-NVNF8-15K-QT	mm	63,50	31,80	76,20	60,40	44,50	12,70	35,00	102,00	142,00	-	8,70	-	31,60
	inch	2,50	1,25	3,00	2,38	1,75	0,50	1,38	4,02	5,59	-	0,34	-	1,24

High-Pressure






Part Number	Thread	Tube Thread	Screw-in Thread	Orifice		Repair	Suitable
	Description			mm	inch	Kit	Tubing
			Working pressure 2.07	70 bar / 30.0	00 psi		
SS-NVHF4-12-30K	HF4	I/4"x28UNF LH	9/16"×18UNF	2,400	0,094	RK-NV-30K	TU-HP4-60K
SS-NVHF6-12-30K	HF6	3/8"x24UNF LH	3/4"-16UNF	3,200	0,126	RK-NV-30K	TU-HP6-60K
SS-NVHF9-12-30K	HF9	9/16"x18UNF LH	I-1/8"x12UNF	3,200	0,126	RK-NV-30K	TU-HP9-60K
			Working pressure 4.14	10 bar / 60.0	00 psi		
SS-NVHF4-12-60K	HF4	1/4"x28UNF LH	9/16"×18UNF	1,600	0,063	RK-NV-60K	TU-HP4-60K
SS-NVHF6-12-60K	HF6	3/8"x24UNF LH	3/4"-16UNF	1,600	0,063	RK-NV-60K	TU-HP6-60K
SS-NVHF9-12-60K	HF9	9/16"x18UNF LH	I-1/8"x12UNF	1,600	0,063	RK-NV-60K	TU-HP9-60K

Part Number	Unit		Dimensions											
		Α	В	С	DI	D2	E	F	G	Н	I	J	K	L
SS-NVHF4-12-30K	mm	50,80	25,40	50,80	-	28,45	9,65	35,05	76,20	120,40	-	7,11	14,99	25,40
	inch	2,00	1,00	2,00	-	1,12	0,38	1,38	3,00	4,74	-	0,28	0,59	1,00
SS-NVHF4-12-60K	mm	50,80	25,40	60,45	ı	33,27	9,65	35,05	76,20	130,81	-	7,11	14,99	25,40
	inch	2,00	1,00	2,38	ı	1,31	0,38	1,38	3,00	5,15	ı	0,28	0,59	1,00
SS-NVHF6-12-30K	mm	50,80	25,40	53,85	-	28,45	9,65	35,05	76,20	123,44	-	7,11	18,29	25,40
	inch	2,00	I,00	2,12	-	1,12	0,38	1,38	3,00	4,86	-	0,28	0,72	1,00
SS-NVHF6-12-60K	mm	50,80	25,40	66,55	-	33,27	9,65	35,05	76,20	136,91	=	7,11	18,29	25,40
	inch	2,00	1,00	2,62	ı	1,31	0,38	1,38	3,00	5,39	•	0,28	0,72	1,00
SS-NVHF9-12-30K	mm	66,55	33,27	61,98	•	28,45	9,65	35,05	76,20	131,57	•	7,11	25,40	38,10
	inch	2,62	1,31	2,44	•	1,12	0,38	1,38	3,00	5,18	•	0,28	1,00	I,50
SS-NVHF9-12-60K	mm	66,55	33,27	71,37	ı	33,27	9,65	35,05	76,20	141,73	-	7,11	25,40	38,10
	inch	2,62	1,31	2,81	-	1,31	0,38	1,38	3,00	5,58	-	0,28	1,00	1,50

Medium-Pressure



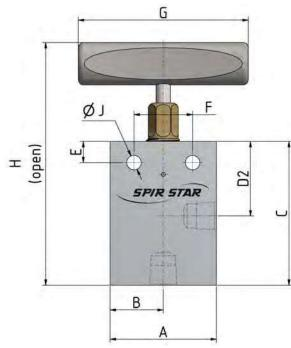


Part Number	Thread	Tube Thread	Screw-in Thread	Orifice		Repair	Suitable
	Description			mm inch		Kit	Tubing
			Working pressure 1.38	30 bar / 20.0	00 psi		
SS-NVMF4-12-20K	MF4	1/4"x28UNF LH	7/16"-20UNF	3,175	0,125	RK-NVMF4/MF6/NF4	TU-MP4-20K
SS-NVMF6-12-20K	MF6	3/8"x24UNF LH	9/16"×18UNF	5,080	0,200	RK-NVMF4/MF6/NF4	TU-MP6-20K
SS-NVMF9-12-20K	MF9	9/16"x18UNF LH	13/16"-16UNF	7,925	0,312	RK-NVNF8/NF6/MF9	TU-MP9-20K
SS-NVMF12-12-20K	MF12	3/4"×16UNF LH	3/4"x14NPSM	11,125	0,438	RK-NVI2	TU-MP12-20K
SS-NVMF16-12-20K	MF16	I"x14UNF LH	1-3/8"×12UNF	14,275	0,562	RK-NVI6	TU-MP16-20K

Part Number	Unit							Dimension	s					
		Α	В	С	DI	D2	E	F	G	Н	I	J	K	L
SS-NVMF4-12-20K	mm	50,80	25,40	61,98	-	30,23	9,65	31,50	76,20	134,11	-	6,35	9,65	25,40
	inch	2,00	I,00	2,44	-	1,19	0,38	1,24	3,00	5,28	-	0,25	0,38	1,00
SS-NVMF6-12-20K	mm	50,80	25,40	61,98	-	30,23	9,65	31,50	76,20	134,11	-	6,35	12,19	25, 4 0
	inch	2,00	1,00	2,44	-	1,19	0,38	1,24	3,00	5,28	-	0,25	0,48	1,00
SS-NVMF9-12-20K	mm	63,50	31,75	85,85	-	44,45	12,70	35,05	102,00	151,38	-	8,64	17,27	25,40
	inch	2,50	1,25	3,38	ı	1,75	0,50	1,38	4,02	5,96	-	0,34	0,68	1,00
SS-NVMF12-12-20K	mm	76,20	38,10	107,95	-	57,15	15,75	44,45	204,98	192,02	-	11,18	14,99	35,05
	inch	3,00	1,50	4,25	-	2,25	0,62	1,75	8,07	7,56	-	0,44	0,59	1,38
SS-NVMF16-12-20K	mm	104,65	52,32	130,30	·	71,63	28,45	63,50	261,37	240,03	-	14,22	18,80	44,45
	inch	4,12	2,06	5,13	-	2,82	1,12	2,50	10,29	9,45	-	0,56	0,74	1,75

NPT



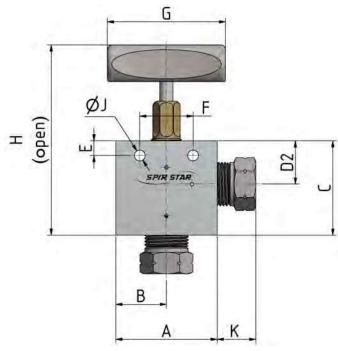


Part Number	Thread	Tube Thread	Screw-in Thread	Or	ifice	Repair	Suitable				
	Description			mm inch		Kit	Tubing				
	Working pressure 1.035 bar / 15.000 psi										
SS-NVNF4-12- 1 5K	NF4		1/4"	6,400	0,252	RK-NVMF4/MF6/NF4					
SS-NVNF6-12-15K	NF6		3/8"	7,900	0,311	RK-NVNF8/NF6/MF9					
SS-NVNF8-12-15K	NF8		1/2"	7,900	0,311	RK-NVNF8/NF6/MF9					

Part Number	Unit				Dimensions C DI D2 E F G H I J K L									
		Α	В	С	DI	D2	E	F	G	Н		J	K	L
SS-NVNF4-12-15K	mm	50,80	25,40	62,00	-	30,20	9,70	31,50	76,20	134,10	-	6,40	-	25,40
	inch	2,00	1,00	2,44	-	1,19	0,38	1,24	3,00	5,28	-	0,25	-	1,00
SS-NVNF6-12-15K	mm	63,50	31,80	85,90	-	44,50	12,70	35,00	102,00	152,00	-	8,70	-	25,40
	inch	2,50	1,25	3,38	-	1,75	0,50	1,38	4,02	5,98	-	0,34	-	1,00
SS-NVNF8-12-15K	mm	63,50	31,80	85,90	-	44,50	12,70	35,00	102,00	152,00	-	8,70	-	31,60
	inch	2,50	1,25	3,38	-	1,75	0,50	1,38	4,02	5,98	-	0,34	-	1,24

High-Pressure



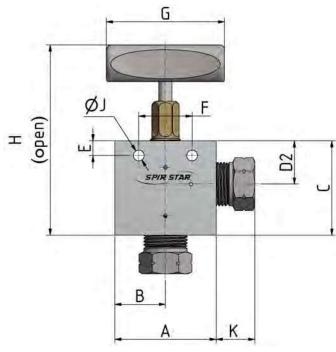


Part Number	Thread	Tube Thread	Screw-in Thread	Or	ifice	Repair	Suitable
	Description			mm	inch	Kit	Tubing
			Working pressure 2.07	70 bar / 30.0	00 psi		
SS-NVHF4-12-30K- QT	HF4	1/4"x28UNF LH	9/16"×18UNF	2,362	0,093	RK-NV-30K-QT	TU-HP4-60K
SS-NVHF6-12-30K- QT	HF6	3/8"x24UNF LH	3/4"-16UNF	3,175	0,125	RK-NV-30K-QT	TU-HP6-60K
SS-NVHF9-12-30K- QT	HF9	9/16"x18UNF LH	I-1/8"×12UNF	3,175	0,125	RK-NV-30K-QT	TU-HP9-60K
			Working pressure 4.14	10 bar / 60.0	00 psi		
SS-NVHF4-12-60K- QT	HF4	I/4"x28UNF LH	9/16"x18UNF	1,600	0,063	RK-NV-60K-QT	TU-HP4-60K
SS-NVHF6-12-60K- QT	HF6	3/8"x24UNF LH	3/4"-16UNF	1,600	0,063	RK-NV-60K-QT	TU-HP6-60K
SS-NVHF9-12-60K- QT	HF9	9/16"x18UNF LH	I-1/8"×12UNF	1,600	0,063	RK-NV-60K-QT	TU-HP9-60K

Part Number	Unit			Dimensions										
		Α	В	С	DI	D2	E	F	G	Н	I	J	K	L
SS-NVHF4-12-30K- QT	mm	50,80	25,40	50,80	-	28,45	9,65	35,05	76,20	120,40	-	7,11	14,99	25,40
	inch	2,00	1,00	2,00	-	1,12	0,38	1,38	3,00	4,74	-	0,28	0,59	1,00
SS-NVHF4-12-60K- QT	mm	50,80	25,40	60,45	-	33,27	9,65	35,05	76,20	130,81	-	7,11	14,99	25,40
	inch	2,00	1,00	2,38	-	1,31	0,38	1,38	3,00	5,15	-	0,28	0,59	1,00
SS-NVHF6-12-30K- QT	mm	50,80	25,40	53,85	-	28,45	9,65	35,05	76,20	123,44	-	7,11	18,29	25,40
	inch	2,00	I,00	2,12	-	1,12	0,38	1,38	3,00	4,86	-	0,28	0,72	I,00
SS-NVHF6-12-60K- QT	mm	50,80	25,40	66,55	-	33,27	9,65	35,05	76,20	136,91	-	7,11	18,29	25,40
	inch	2,00	1,00	2,62	-	1,31	0,38	1,38	3,00	5,39	-	0,28	0,72	1,00
SS-NVHF9-12-30K- QT	mm	66,55	33,27	61,98	-	28,45	9,65	35,05	76,20	131,57	-	7,11	25,40	38,10
	inch	2,62	1,31	2,44	-	1,12	0,38	1,38	3,00	5,18	-	0,28	1,00	1,50
SS-NVHF9-12-60K- QT	mm	66,55	33,27	71,37	-	33,27	9,65	35,05	76,20	141,73	-	7,11	25,40	38,10
	inch	2,62	1,31	2,81	-	1,31	0,38	1,38	3,00	5,58	-	0,28	1,00	1,50

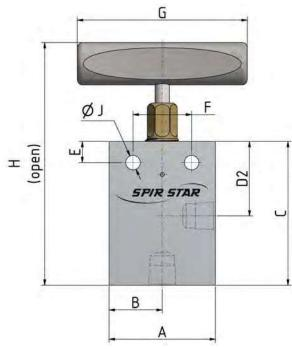
Medium-Pressure





Part Number	Thre	ead	Tube Thr	ead	Screw-ir	Thread		Orifi	ce	P	Repair		Suitab	le
	Descri	ption					m	m	inch		Kit		Tubir	ng
				V	Vorking p	ressure I	.380 bar	/ 20.00	0 psi					
SS-NVMF4-12-20K- QT	MF	4	I/4"x28UN	F LH	7/16"-2	.0UNF	3,17	75	0,125	RK-NVMF4	l/MF6/NF4	-QT	TU-MP4-	20K
SS-NVMF6-12-20K- QT	MF	6	3/8"x24UN	F LH	9/16"x1	8UNF	5,08	30	0,200	RK-NVMF4	l/MF6/NF4	- QT	TU-MP6-20K	
SS-NVMF9-12-20K- QT	MF	9	9/16"x18UN	IF LH	13/16"-	16UNF	7,92	25	0,312	RK-NVNF8	3/NF6/MF9	-QT	TU-MP9-20K	
Part Number	Unit							Dimens	ions					
		Α	В	С	DI	D2	E	F	G	Н	I	J	K	L
SS-NVMF4-12-20K- QT	mm	50,80	25,40	61,98	-	30,23	9,65	31,50	76,20	134,11	-	6,35	9,65	25,40
	inch	2,00	1,00	2,44	-	1,19	0,38	1,24	3,00	5,28	-	0,25	0,38	1,00
SS-NVMF6-12-20K- QT	mm	50,80	25,40	61,98	-	30,23	9,65	31,50	76,20	134,11	-	6,35	12,19	25,40
	inch	2,00	1,00	2,44	-	1,19	0,38	1,24	3,00	5,28	-	0,25	0,48	1,00
SS-NVMF9-12-20K- QT	mm	63,50	31,75	85,85	-	44,45	12,70	35,05	102,00	151,38	-	8,64	17,27	25,40
	inch	2,50	1,25	3,38	-	1,75	0,50	1,38	4,02	5,96	-	0,34	0,68	1,00

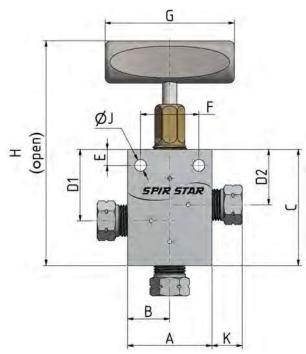




	1													
Part Number	Thre	ead	Tube Thr	ead	Screw-ir	Thread		Orific	e	P	Repair		Suitab	le
	Descri	ption					m	m	inch		Kit		Tubir	g
				1	Norking p	ressure I	.035 bar	/ 15.000	psi					
SS-NVNF4-12-15K- QT	NF-	4			1/-	4"	6,40	00	0,252	RK-NVMF4	l/MF6/NF4	-QT		
SS-NVNF6-12-15K- QT	NF	6		3/8" 7,900 0,311 RK-NVNF8/NF6/MF9-QT					-QT					
SS-NVNF8-12-15K- QT	NF	8	1/2" 7,900 0,311 RK-NVNF8/NF6/MF9-QT					-QT						
Part Number	Unit							Dimensio	ons					
		Α	В	С	DI	D2	E	F	G	Н	ı	J	K	L
SS-NVNF4-12-15K- QT	mm	50,80	25,40	62,00	-	30,20	9,70	31,50	76,20	134,10	-	6,40	-	25,40
	inch	2,00	1,00	2,44	-	1,19	0,38	1,24	3,00	5,28	-	0,25	-	1,00
SS-NVNF6-12-15K- QT	mm	63,50	31,80	85,90	-	44,50	12,70	35,00	102,00	152,00	-	8,70	-	25,40
	inch	2,50	1,25	3,38	-	1,75	0,50	1,38	4,02	5,98	-	0,34	-	1,00
SS-NVNF8-12-15K- QT	mm	63,50	31,80	85,90	-	44,50	12,70	35,00	102,00	152,00	-	8,70	-	31,60
	inch	2,50	1,25	3,38	-	1,75	0,50	1,38	4,02	5,98	-	0,34	-	1,24

High-Pressure (2x IN / Ix OUT)



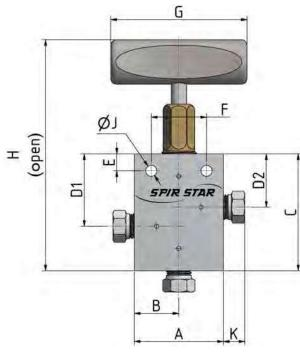


Part Number	Thread	Tube Thread	Screw-in Thread	Orifice		Repair	Suitable
	Description			mm	inch	Kit	Tubing
			Working pressure 2.07	70 bar / 30.0	00 psi		
SS-NVHF4-13-30K	HF4	I/4"x28UNF LH	9/16"×18UNF	2,362	0,093	RK-NV-30K	TU-HP4-60K
SS-NVHF6-13-30K	HF6	3/8"x24UNF LH	3/4"-16UNF	3,175	0,125	RK-NV-30K	TU-HP6-60K
SS-NVHF9-13-30K	HF9	9/16"x18UNF LH	I-1/8"x12UNF	3,175	0,125	RK-NV-30K	TU-HP9-60K
			Working pressure 4.14	10 bar / 60.0	00 psi		
SS-NVHF4-13-60K	HF4	1/4"x28UNF LH	9/16"×18UNF	1,575	0,062	RK-NV-60K	TU-HP4-60K
SS-NVHF6-13-60K	HF6	3/8"x24UNF LH	3/4"-16UNF	1,575	0,062	RK-NV-60K	TU-HP6-60K
SS-NVHF9-13-60K	HF9	9/16"x18UNF LH	I-I/8"x12UNF	1,575	0,062	RK-NV-60K	TU-HP9-60K

Part Number	Unit			Dimensions										
		Α	В	С	DI	D2	E	F	G	Н	I	J	K	L
SS-NVHF4-13-30K	mm	50,80	25,40	53,80	38,10	28,45	9,65	35,05	76,20	123,40	-	7,11	14,99	25,40
	inch	2,00	1,00	2,12	1,50	1,12	0,38	1,38	3,00	4,86	-	0,28	0,59	1,00
SS-NVHF4-13-60K	mm	50,80	25, 4 0	60,50	42,90	33,30	9,65	35,05	76,20	130,80	-	7,11	14,99	25,40
	inch	2,00	1,00	2,38	1,69	1,31	0,38	1,38	3,00	5,15	-	0,28	0,59	1,00
SS-NVHF6-13-30K	mm	50,80	25,40	63,50	38,10	28,45	9,65	35,05	76,20	133,10	-	7,11	18,29	25,40
	inch	2,00	I,00	2,50	I,50	1,12	0,38	1,38	3,00	5,24	-	0,28	0,72	1,00
SS-NVHF6-13-60K	mm	50,80	25,40	69,90	42,90	33,30	9,65	35,05	76,20	140,20	-	7,11	18,29	25,40
	inch	2,00	1,00	2,75	1,69	1,31	0,38	1,38	3,00	5,52	-	0,28	0,72	1,00
SS-NVHF9-13-30K	mm	66,55	33,27	73,20	39,62	28,45	9,65	35,05	76,20	142,70	-	7,11	25,40	38,10
	inch	2,62	1,31	2,88	I,56	1,12	0,38	1,38	3,00	5,62	-	0,28	1,00	1,50
SS-NVHF9-13-60K	mm	66,55	33,27	77,00	44,50	33,30	9,65	35,05	76,20	147,80	-	7,11	25,40	38,10
	inch	2,62	1,31	3,03	1,75	1,31	0,38	1,38	3,00	5,82	-	0,28	1,00	1,50

Medium-Pressure (2x IN / 1x OUT)



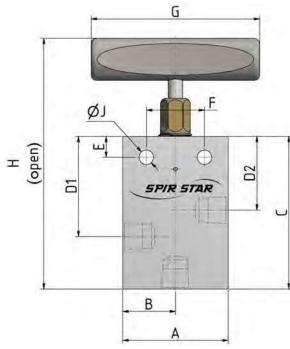


Part Number	Thread	hread Tube Thread Screw-in Thread Orifice		Repair	Suitable						
	Description			mm	inch	Kit	Tubing				
			Working pressure 1.38	30 bar / 20.0	00 psi						
SS-NVMF4-13-20K	MF4	I/4"x28UNF LH	7/16"-20UNF	3,175	0,125	RK-NVMF4/MF6/NF4	TU-MP4-20K				
SS-NVMF6-13-20K	MF6	3/8"x24UNF LH	9/16"x18UNF	5,080	0,200	RK-NVMF4/MF6/NF4	TU-MP6-20K				
SS-NVMF9-13-20K	MF9	9/16"x18UNF LH	13/16"-16UNF	7,925	0,312	RK-NVNF8/NF6/MF9	TU-MP9-20K				
Part Number	Unit Dimensions										

Part Number	Unit						l	Dimension	s					
		Α	В	С	DI	D2	Е	F	G	Н		J	K	L
SS-NVMF4-13-20K	mm	50,80	25,40	66,55	41,40	30,23	9,65	31,50	76,20	138,68	-	6,35	9,65	25,40
	inch	2,00	I,00	2,62	1,63	1,19	0,38	1,24	3,00	5,46	-	0,25	0,38	1,00
SS-NVMF6-13-20K	mm	50,80	25,40	66,55	41,40	30,23	9,65	31,50	76,20	138,68	-	6,35	12,19	25,40
	inch	2,00	I,00	2,62	I,63	1,19	0,38	1,24	3,00	5,46	-	0,25	0,48	1,00
SS-NVMF9-13-20K	mm	63,50	31,75	92,20	44,50	44,50	12,70	35,05	102,00	157,70	-	8,64	17,27	25,40
	inch	2,50	1,25	3,63	1,75	1,75	0,50	1,38	4,02	6,21	-	0,34	0,68	1,00

NPT (2x IN / Ix OUT)



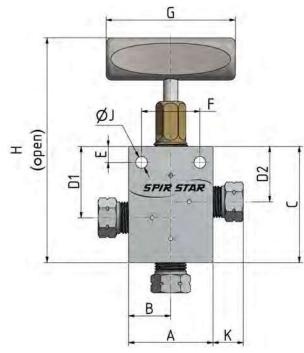


Part Number	Thread	Tube Thread	Screw-in Thread	Or	ifice	Repair	Suitable						
	Description			mm inch		Kit	Tubing						
	Working pressure 1.035 bar / 15.000 psi												
SS-NVNF4-13-15K	NF4		1/4"	6,400	0,252	RK-NVMF4/MF6/NF4							
SS-NVNF6-13-15K	NF6		3/8"	7,900	0,311	RK-NVNF8/NF6/MF9							
SS-NVNF8-13-15K	NF8		1/2"	7,900	0,311	RK-NVNF8/NF6/MF9							

Part Number	Unit						I	Dimension	s					
		Α	В	С	DI	D2	E	F	G	Н	l	J	K	L
SS-NVNF4-13-15K	mm	50,80	25,40	66,50	41,30	30,20	9,70	31,50	76,20	139,00	-	6,40	-	25,40
	inch	2,00	1,00	2,62	1,63	1,19	0,38	1,24	3,00	5,47	-	0,25	-	1,00
SS-NVNF6-13-15K	mm	63,50	31,80	85,90	60,40	44,50	12,70	35,00	102,00	157,50	ı	8,70	-	25,40
	inch	2,50	1,25	3,38	2,38	1,75	0,50	1,38	4,02	6,20	-	0,34	-	I,00
SS-NVNF8-13-15K	mm	63,50	31,80	85,90	60,40	44,50	12,70	35,00	102,00	157,50	·	8,70	-	31,60
	inch	2,50	1,25	3,38	2,38	1,75	0,50	1,38	4,02	6,20	·	0,34	-	1,24

High-Pressure (2x IN / 1x OUT)



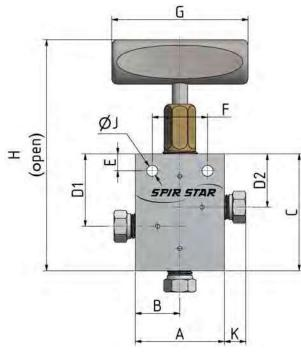


Part Number	Thread	Tube Thread	Screw-in Thread	Ori	ifice	Repair	Suitable
	Description			mm	inch	Kit	Tubing
			Working pressure 2.07	0 bar / 30.0	00 psi		
SS-NVHF4-13-30K- QT	HF4	I/4"x28UNF LH	9/16"×18UNF	2,362	0,093	RK-NV-30K-QT	TU-HP4-60K
SS-NVHF6-13-30K- QT	HF6	3/8"x24UNF LH	3/4"-16UNF	3,175	0,125	RK-NV-30K-QT	TU-HP6-60K
SS-NVHF9-13-30K- QT	HF9	9/16"x18UNF LH	I-1/8"×12UNF	3,175	0,125	RK-NV-30K-QT	TU-HP9-60K
			Working pressure 4.14	l0 bar / 60.0	00 psi		
SS-NVHF4-13-60K- QT	HF4	I/4"x28UNF LH	9/16"x18UNF	1,575	0,062	RK-NV-60K-QT	TU-HP4-60K
SS-NVHF6-13-60K- QT	HF6	3/8"x24UNF LH	3/4"-16UNF	1,575	0,062	RK-NV-60K-QT	TU-HP6-60K
SS-NVHF9-13-60K- QT	HF9	9/16"x18UNF LH	I-1/8"×12UNF	1,575	0,062	RK-NV-60K-QT	TU-HP9-60K

Part Number	Unit													
		Α	В	С	DI	D2	E	F	G	Н	l	J	K	L
SS-NVHF4-13-30K- QT	mm	50,80	25,40	53,80	38,10	28,45	9,65	35,05	76,20	123,40	-	7,11	14,99	25,40
	inch	2,00	1,00	2,12	1,50	1,12	0,38	1,38	3,00	4,86	-	0,28	0,59	1,00
SS-NVHF4-13-60K- QT	mm	50,80	25,40	60,50	42,90	33,30	9,65	35,05	76,20	130,80	-	7,11	14,99	25,40
	inch	2,00	1,00	2,38	1,69	1,31	0,38	1,38	3,00	5,15	-	0,28	0,59	1,00
SS-NVHF6-13-30K- QT	mm	50,80	25,40	63,50	38,10	28,45	9,65	35,05	76,20	133,10	-	7,11	18,29	25,40
	inch	2,00	I,00	2,50	I,50	1,12	0,38	1,38	3,00	5,24	-	0,28	0,72	1,00
SS-NVHF6-13-60K- QT	mm	50,80	25,40	69,90	42,90	33,30	9,65	35,05	76,20	140,20	-	7,11	18,29	25,40
	inch	2,00	1,00	2,75	1,69	1,31	0,38	1,38	3,00	5,52	-	0,28	0,72	1,00
SS-NVHF9-13-30K- QT	mm	66,55	33,27	73,20	39,62	28,45	9,65	35,05	76,20	142,70	-	7,11	25,40	38,10
	inch	2,62	1,31	2,88	1,56	1,12	0,38	1,38	3,00	5,62	-	0,28	1,00	1,50
SS-NVHF9-13-60K- QT	mm	66,55	33,27	77,00	44,50	33,30	9,65	35,05	76,20	147,80	-	7,11	25,40	38,10
	inch	2,62	1,31	3,03	1,75	1,31	0,38	1,38	3,00	5,82	-	0,28	1,00	1,50

Medium-Pressure (2x IN / Ix OUT)

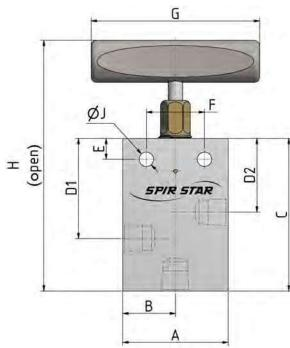




Part Number	Thre	ead	Tube Thr	ead	Screw-ir	Thread		Orifi	ce	P	Repair		Suitab	le
	Descri	ption					m	m	inch		Kit		Tubir	ıg
				V	Vorking p	ressure I	.380 bar	/ 20.00) psi					
SS-NVMF4-13-20K- QT	MF	4	1/4"x28UN	F LH	7/16"-2	.0UNF	3,1	75	0,125	RK-NVMF4	I/MF6/NF4	-QT	TU-MP4-	-20K
SS-NVMF6-13-20K- QT	MF	6	3/8"x24UNF LH 9/16"x18UNF 5,080 0,200 RK-NVMF4/MF6/NF4-QT				-QT	TU-MP6-20K						
SS-NVMF9-13-20K- QT	MF	9	9/16"x18UNF LH 13/16"-16UNF 7,925 0,312 RK-NVNF8/NF6/MF9-QT					-QT	TU-MP9-20K					
Part Number	Unit							Dimensi	ons					
		Α	В	С	DI	D2	E	F	G	Н	1	J	K	L
SS-NVMF4-13-20K- QT	mm	50,80	25,40	66,55	41,40	30,23	9,65	31,50	76,20	138,68	-	6,35	9,65	25,40
	inch	2,00	1,00	2,62	1,63	1,19	0,38	1,24	3,00	5,46	-	0,25	0,38	1,00
SS-NVMF6-I 3-20K- QT	mm	50,80	25,40	66,55	41,40	30,23	9,65	31,50	76,20	138,68	-	6,35	12,19	25,40
	inch	2,00	1,00	2,62	1,63	1,19	0,38	1,24	3,00	5,46	-	0,25	0,48	1,00
SS-NVMF9-13-20K- QT	mm	63,50	31,75	73,15	60,45	44,45	12,70	35,05	101,60	138,68	-	8,64	17,27	25,40
	inch	2,50	1,25	2,88	2,38	1,75	0,50	1,38	4,00	5,46	-	0,34	0,68	1,00

NPT - (2x IN / Ix OUT)

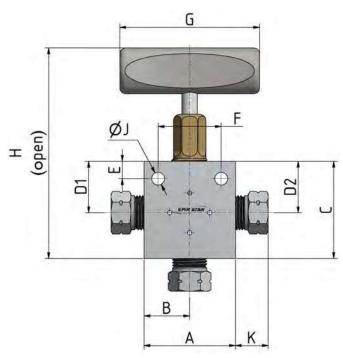




Part Number	Thre	ead	Tube Thr	ead	Screw-ii	n Thread		Orifice	2	F	Repair		Suitab	le
	Descri	iption					m	m	inch		Kit		Tubir	ng
				٧	Vorking p	ressure I	.035 bar	/ 15.000	psi					
SS-NVNF4-13-15K- QT	NF	4			1/-	4"	6,40	00	0,252	RK-NVMF4	I/MF6/NF4	l-QT		
SS-NVNF6-13-15K- QT	NF	6			3/8"			00	0,311	0,311 RK-NVNF8/NF6/MF9-Q				
SS-NVNF8-13-15K- QT	NF	8			1/2"			00	0,311	RK-NVNF8/NF6/MF9-QT				
Part Number	Unit							Dimensic	ns					
		Α	В	С	DI	D2	E	F	G	Н	1	J	К	L
SS-NVNF4-13-15K- QT	mm	50,80	25,40	66,50	41,30	30,20	9,70	31,50	76,20	139,00	-	6,40	-	25,40
	inch	2,00	1,00	2,62	1,63	1,19	0,38	1,24	3,00	5,47	-	0,25	-	1,00
SS-NVNF6-13-15K- QT	mm	63,50	31,80	85,90	60,40	44,50	12,70	35,00	102,00	157,50	-	8,70	-	25,40
	inch	2,50	1,25	3,38	2,38	1,75	0,50	1,38	4,02	6,20	_	0,34	-	1,00
SS-NVNF8-13-15K- QT	mm	63,50	31,80	85,90	60,40	44,50	12,70	35,00	102,00	157,50	-	8,70	-	31,60
	inch	2,50	1,25	3,38	2,38	1,75	0,50	1,38	4,02	6,20	-	0,34	-	1,24

High-Pressure (Ix IN / 2x OUT)



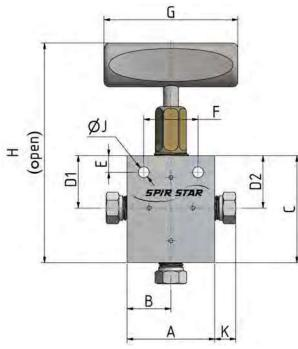


Part Number	Thread	Tube Thread	Screw-in Thread	Orifice		Repair	Suitable
	Description			mm	inch	Kit	Tubing
			Working pressure 2.07	70 bar / 30.0	00 psi		
SS-NVHF4-14-30K	HF4	I/4"x28UNF LH	9/16"x18UNF	2,362	0,093	RK-NV-30K	TU-HP4-60K
SS-NVHF6-14-30K	HF6	3/8"x24UNF LH	3/4"-16UNF	3,175	0,125	RK-NV-30K	TU-HP6-60K
SS-NVHF9-14-30K	HF9	9/16"x18UNF LH	I-1/8"x12UNF	3,175	0,125	RK-NV-30K	TU-HP9-60K
			Working pressure 4.14	10 bar / 60.0	00 psi		
SS-NVHF4-14-60K	HF4	1/4"x28UNF LH	9/16"×18UNF	1,575	0,062	RK-NV-60K	TU-HP4-60K
SS-NVHF6-14-60K	HF6	3/8"x24UNF LH	3/4"-16UNF	1,575	0,062	RK-NV-60K	TU-HP6-60K
SS-NVHF9-14-60K	HF9	9/16"x18UNF LH	I-1/8"x12UNF	1,575	0,062	RK-NV-60K	TU-HP9-60K

Part Number	Unit			Dimensions B C DI D2 E F G H I I K L										
		Α	В	С	DI	D2	E	F	G	Н	L	J	K	L
SS-NVHF4-14-30K	mm	50,80	25,40	50,80	28,50	28,45	9,65	35,05	76,20	120,40	-	7,11	14,99	25,40
	inch	2,00	1,00	2,00	1,12	1,12	0,38	1,38	3,00	4,74	-	0,28	0,59	1,00
SS-NVHF4-14-60K	mm	50,80	25,40	60,50	33,30	33,27	9,65	35,05	76,20	130,80	-	7,11	14,99	25, 4 0
	inch	2,00	1,00	2,38	1,31	1,31	0,38	1,38	3,00	5,15	-	0,28	0,59	1,00
SS-NVHF6-14-30K	mm	50,80	25,40	53,80	28,50	28,45	9,65	35,05	76,20	123,40	-	7,11	18,29	25,40
	inch	2,00	I,00	2,12	1,12	1,12	0,38	1,38	3,00	4,86	-	0,28	0,72	I,00
SS-NVHF6-14-60K	mm	50,80	25,40	66,50	33,30	33,27	9,65	35,05	76,20	136,90	-	7,11	18,29	25,40
	inch	2,00	1,00	2,62	1,31	1,31	0,38	1,38	3,00	5,39	-	0,28	0,72	1,00
SS-NVHF9-14-30K	mm	66,55	33,27	61,98	28,50	28,45	9,65	35,05	76,20	131,57	-	7,11	25,40	38,10
	inch	2,62	1,31	2,44	1,12	1,12	0,38	1,38	3,00	5,18	-	0,28	1,00	I,50
SS-NVHF9-14-60K	mm	66,55	33,27	71,40	33,30	33,27	9,65	38,10	76,20	141,70	-	7,11	25,40	38,10
	inch	2,62	1,31	2,81	1,31	1,31	0,38	1,50	3,00	5,58	-	0,28	1,00	1,50

Medium-Pressure (Ix IN / 2x OUT)



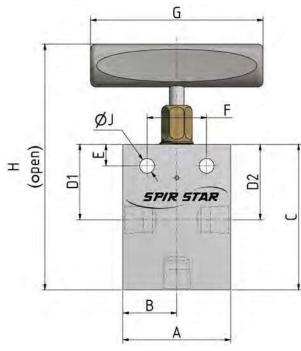


Part Number	Thread	Tube Thread	Screw-in Thread	Orifice		Repair	Suitable
	Description			mm inch		Kit	Tubing
			Working pressure 1.38	0 bar / 20.0	00 psi		
SS-NVMF4-14-20K	MF4	I/4"x28UNF LH	7/16"-20UNF	3,175	0,125	RK-NVMF4/MF6/NF4	TU-MP4-20K
SS-NVMF6-14-20K	MF6	3/8"x24UNF LH	9/16"x18UNF	5,080	0,200	RK-NVMF4/MF6/NF4	TU-MP6-20K
SS-NVMF9-14-20K	MF9	9/16"x18UNF LH	13/16"-16UNF	7,925	0,312	RK-NVNF8/NF6/MF9	TU-MP9-20K
Part Number	Unit			Dimer	nsions		

Part Number	Unit		Dimensions											
		Α	В	С	DI	D2	E	F	G	Н	l	J	K	L
SS-NVMF4-14-20K	mm	50,80	25,40	62,00	30,20	30,23	9,65	31,50	76,20	134,10	-	6,35	9,65	25,40
	inch	2,00	I,00	2,44	1,19	1,19	0,38	1,24	3,00	5,28	-	0,25	0,38	1,00
SS-NVMF6-14-20K	mm	50,80	25,40	62,00	30,20	30,23	9,65	31,50	76,20	134,10	-	6,35	12,19	25,40
	inch	2,00	I,00	2,44	1,19	1,19	0,38	1,24	3,00	5,28	-	0,25	0,48	I,00
SS-NVMF9-14-20K	mm	63,50	31,75	85,90	44,50	44,45	12,70	35,05	102,00	151,40	-	8,64	17,27	25,40
	inch	2,50	1,25	3,38	1,75	1,75	0,50	1,38	4,02	5,96	-	0,34	0,68	1,00

NPT (Ix IN / 2x OUT)



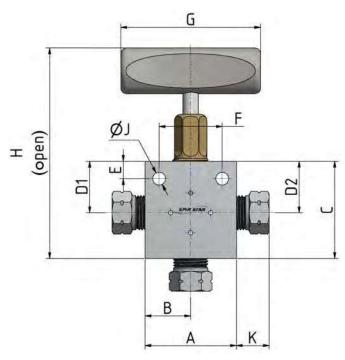


Part Number	Thread	Tube Thread	Screw-in Thread	Orifice		Repair	Suitable
	Description			mm inch		Kit	Tubing
			Working pressure 1.03	5 bar / 15.0	00 psi		
SS-NVNF4-14-15K	NF4		1/4"	6,400	0,252	RK-NVMF4/MF6/NF4	
SS-NVNF6-14-15K	NF6		3/8"	7,900	0,311	RK-NVNF8/NF6/MF9	
SS-NVNF8-14-15K	NF8		1/2"	7,900	0,311	RK-NVNF8/NF6/MF9	

Part Number	· Un	t						Dimension	ıs					
		А	В	С	DI	D2	E	F	G	Н	1	J	K	L
SS-NVNF4-14-1	5K mn	50,8	0 25,4	62,00	30,20	-	9,70	31,50	76,20	134,10	-	6,40	-	25,40
	incl	2,00	1,00	2,44	1,19	-	0,38	1,24	3,00	5,28	-	0,25	-	1,00
SS-NVNF6-14-1	5K mn	63,5	0 31,8	85,90	44,50	-	12,70	35,00	102,00	152,00	-	8,70	-	25,40
	incl	2,50	1,2	3,38	1,75	-	0,50	1,38	4,02	5,98	-	0,34	-	1,00
SS-NVNF8-14-1	5K mn	63,5	0 31,8	85,90	44,50	-	12,70	35,00	102,00	152,00	-	8,70	-	31,60
	incl	2,50	1,2	3,38	1,75	-	0,50	1,38	4,02	5,98	-	0,34	-	1,24

High-Pressure (Ix IN / 2x OUT)



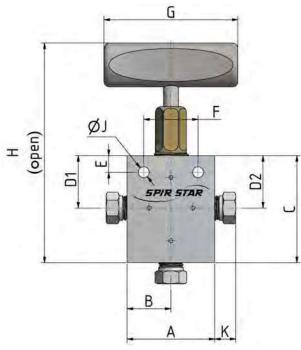


Part Number	Thread	Tube Thread	Screw-in Thread	Orifice		Repair	Suitable
	Description			mm	inch	Kit	Tubing
	•		Working pressure 2.07	70 bar / 30.0	00 psi		
SS-NVHF4-14-30K- QT	HF4	1/4"x28UNF LH	9/16"×18UNF	2,362	0,093	RK-NV-30K-QT	TU-HP4-60K
SS-NVHF6-14-30K- QT	HF6	3/8"x24UNF LH	3/4"-16UNF	3,175	0,125	RK-NV-30K-QT	TU-HP6-60K
SS-NVHF9-14-30K- QT	HF9	9/16"x18UNF LH	I-1/8"×12UNF	3,175	0,125	RK-NV-60K-QT	TU-HP9-60K
			Working pressure 4.14	10 bar / 60.0	00 psi		
SS-NVHF4-14-60K- QT	HF4	I/4"x28UNF LH	9/16"x18UNF	1,575	0,062	RK-NV-60K-QT	TU-HP4-60K
SS-NVHF6-14-60K- QT	HF6	3/8"x24UNF LH	3/4"-16UNF	1,575	0,062	RK-NV-60K-QT	TU-HP6-60K
SS-NVHF9-14-60K- QT	HF9	9/16"x18UNF LH	I-1/8"×12UNF	1,575	0,062	RK-NV-60K-QT	TU-HP9-60K

Part Number	Unit		Dimensions											
		Α	В	С	DI	D2	E	F	G	Н	I	J	К	L
SS-NVHF4-14-30K- QT	mm	50,80	25,40	50,80	28,50	28,45	9,65	35,05	76,20	120,40	-	7,11	14,99	25,40
	inch	2,00	1,00	2,00	1,12	1,12	0,38	1,38	3,00	4,74	-	0,28	0,59	1,00
SS-NVHF4-14-60K- QT	mm	50,80	25,40	60,50	33,30	33,27	9,65	35,05	76,20	130,80	-	7,11	14,99	25,40
	inch	2,00	1,00	2,38	1,31	1,31	0,38	1,38	3,00	5,15	-	0,28	0,59	1,00
SS-NVHF6-14-30K- QT	mm	50,80	25,40	53,80	28,50	28,45	9,65	35,05	76,20	123,40	-	7,11	18,29	25,40
	inch	2,00	I,00	2,12	1,12	1,12	0,38	1,38	3,00	4,86	-	0,28	0,72	I,00
SS-NVHF6-14-60K- QT	mm	50,80	25,40	66,50	33,30	33,27	9,65	35,05	76,20	136,90	-	7,11	18,29	25,40
	inch	2,00	1,00	2,62	1,31	1,31	0,38	1,38	3,00	5,39	-	0,28	0,72	1,00
SS-NVHF9-14-30K- QT	mm	66,55	33,27	61,98	28,50	28,45	9,65	35,05	76,20	131,57	-	7,11	25,40	38,10
	inch	2,62	1,31	2,44	1,12	1,12	0,38	1,38	3,00	5,18	-	0,28	1,00	1,50
SS-NVHF9-14-60K- QT	mm	66,55	33,27	71,40	33,30	33,27	9,65	38,10	76,20	141,70	-	7,11	25,40	38,10
	inch	2,62	1,31	2,81	1,31	1,31	0,38	1,50	3,00	5,58	-	0,28	1,00	1,50

Medium-Pressure (Ix IN / 2x OUT)

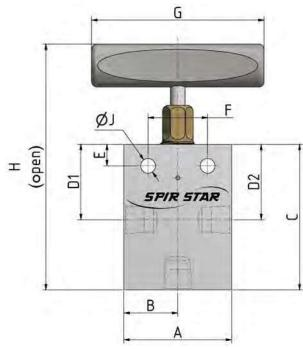




Part Number	Thre	ead	Tube Thr	read	Screw-ir	Thread		Orific	e	F	Repair		Suitab	le
	Descri	ption					m	m	inch		Kit		Tubir	ıg
				٧	Vorking p	ressure I	.380 bar	/ 20.000) psi					
SS-NVMF4-14-20K- QT	MF	4	I/4"x28UN	F LH	7/16"-2	.0UNF	3,1	75	0,125	RK-NVMF4	l/MF6/NF4	-QT	TU-MP4-	-20K
SS-NVMF6-14-20K- QT	MF	6	3/8"x24UN	F LH	9/16"x18UNF			30	0,200	RK-NVMF4/MF6/NF4-QT			TU-MP6-	-20K
SS-NVMF9-14-20K- QT	MF	9	9/16"x18UNF LH 13/16"-16UNF 7,925 0,312 RK-NVNF8/NF6/MF9-QT				-QT	TU-MP9-20K						
Part Number	Unit		Dimensions											
		Α	В	С	DI	D2	E	F	G	Н	I	J	K	L
SS-NVMF4-14-20K- QT	mm	50,80	25,40	62,00	30,20	30,23	9,65	31,50	76,20	134,10	-	6,35	9,65	25,40
	inch	2,00	1,00	2,44	1,19	1,19	0,38	1,24	3,00	5,28	-	0,25	0,38	1,00
SS-NVMF6-14-20K- QT	mm	50,80	25,40	62,00	30,20	30,23	9,65	31,50	76,20	134,10	-	6,35	12,19	25,40
	inch	2,00	1,00	2,44	1,19	1,19	0,38	1,24	3,00	5,28	-	0,25	0,48	1,00
SS-NVMF9-14-20K- QT	mm	63,50	31,75	85,90	44,50	44,45	12,70	35,05	102,00	151,40	-	8,64	17,27	25,40
	inch	2,50	1,25	3,38	1,75	1,75	0,50	1,38	4,02	5,96	-	0,34	0,68	1,00

NPT (Ix IN / 2x OUT)

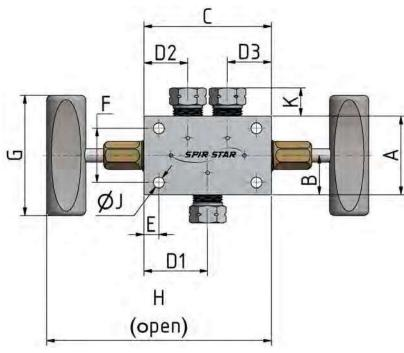




						1.7		7.1						
Part Number	Thre	ead	Tube Thr	ead	Screw-ir	Thread		Orifi	ce	F	Repair		Suitab	le
	Descri	ption					m	m	inch		Kit		Tubir	ng
				٧	Vorking p	ressure I	.035 bar	/ 15.00	0 psi					
SS-NVNF4-14-15K- QT	NF	4			1/4	4"	6,40	00	0,252	RK-NVMF4	1/MF6/NF4	-QT		
SS-NVNF6-14-15K- QT	NF	6			3/8" 7,90			00	0,311	RK-NVNF8	-QT			
SS-NVNF8-14-15K- QT	NF	8	1/2" 7,900 0,311 RK-NVNF8/NF6/MF9-QT					-QT						
Part Number	Unit		Dimensions											
		Α	В	С	DI	D2	E	F	G	Н	I	J	K	L
SS-NVNF4-14-15K- QT	mm	50,80	25,40	62,00	30,20	-	9,70	31,50	76,20	134,10	-	6,40	-	25,40
	inch	2,00	1,00	2,44	1,19	-	0,38	1,24	3,00	5,28	-	0,25	-	1,00
SS-NVNF6-14-15K- QT	mm	63,50	31,80	85,90	44,50	-	12,70	35,00	102,00	152,00	-	8,70	-	25,40
	inch	2,50	1,25	3,38	1,75	-	0,50	1,38	4,02	5,98	_	0,34	-	1,00
SS-NVNF8-14-15K- QT	mm	63,50	31,80	85,90	44,50	-	12,70	35,00	102,00	152,00	-	8,70	-	31,60
	inch	2,50	1,25	3,38	1,75	-	0,50	1,38	4,02	5,98	-	0,34	-	1,24

High-Pressure



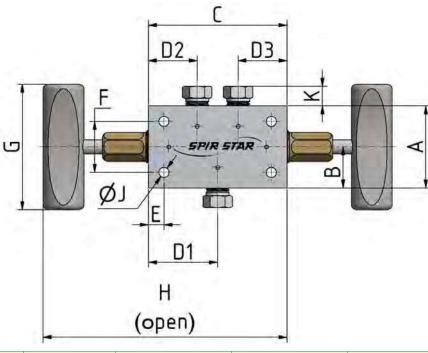


Part Number	Thread	Tube Thread	Screw-in Thread	Orifice		Repair	Suitable
	Description			mm	inch	Kit	Tubing
			Working pressure 2.07	70 bar / 30.0	00 psi		
SS-NVHF4-15-30K	HF4	I/4"x28UNF LH	9/16"×18UNF	2,362	0,093		TU-HP4-60K
SS-NVHF6-15-30K	HF6	3/8"x24UNF LH	3/4"-16UNF	3,175	0,125		TU-HP6-60K
SS-NVHF9-15-30K	HF9	9/16"x18UNF LH	I-1/8"x12UNF	3,175	0,125		TU-HP9-60K
			Working pressure 4.14	10 bar / 60.0	00 psi		
SS-NVHF4-15-60K	HF4	1/4"x28UNF LH	9/16"×18UNF	1,575	0,062		TU-HP4-60K
SS-NVHF6-15-60K	HF6	3/8"x24UNF LH	3/4"-16UNF	1,575	0,062		TU-HP6-60K
SS-NVHF9-15-60K	HF9	9/16"x18UNF LH	I-I/8"x12UNF	1,575	0,062		TU-HP9-60K

Part Number	Unit		Dimensions											
		Α	В	С	DI	D2	E	F	G	Н	I	J	K	L
SS-NVHF4-15-30K	mm	50,80	25,40	77,72	38,86	28,45	9,65	35,05	76,20	216,92	-	7,11	15,00	25,40
	inch	2,00	1,00	3,06	1,53	1,12	0,38	1,38	3,00	8,54	-	0,28	0,59	1,00
SS-NVHF4-15-60K	mm	50,80	25,40	87,38	43,69	33,27	9,65	35,05	76,20	228,09	-	7,11	14,99	25,40
	inch	2,00	1,00	3,44	1,72	1,31	0,38	1,38	3,00	8,98	ı	0,28	0,59	1,00
SS-NVHF6-15-30K	mm	50,80	25,40	82,55	41,15	28,45	9,65	35,05	76,20	221,74	-	7,11	18,29	25,40
	inch	2,00	I,00	3,25	1,62	1,12	0,38	1,38	3,00	8,73	-	0,28	0,72	1,00
SS-NVHF6-15-60K	mm	50,80	25,40	95,25	47,75	33,27	9,65	35,05	76,20	235,97	-	7,11	18,29	25,40
	inch	2,00	1,00	3,75	1,88	1,31	0,38	1,38	3,00	9,29	•	0,28	0,72	1,00
SS-NVHF9-15-30K	mm	66,55	33,27	95,25	47,75	28,45	9,65	35,05	76,20	234,44	•	7,11	25,40	38,10
	inch	2,62	1,31	3,75	I,88	1,12	0,38	1,38	3,00	9,23	•	0,28	1,00	1,50
SS-NVHF9-15-60K	mm	66,55	33,27	104,65	82,30	33,27	9,65	35,05	76,20	245,36	-	7,11	25,40	38,10
	inch	2,62	1,31	4,12	3,24	1,31	0,38	1,38	3,00	9,66	-	0,28	1,00	1,50

Medium-Pressure



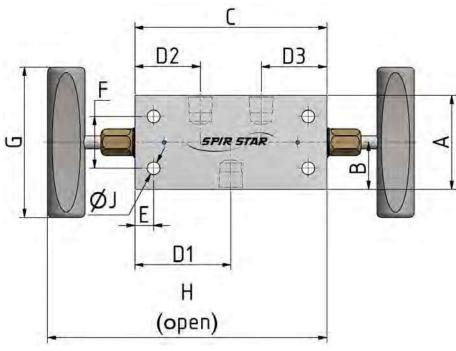


Part Number	Thread	Tube Thread	Screw-in Thread	Orifice		Repair	Suitable					
	Description			mm inch		Kit	Tubing					
	Working pressure 1.380 bar / 20.000 psi											
SS-NVMF4-15-20K	MF4	I/4"x28UNF LH	7/16"-20UNF	3,175	0,125		TU-MP4-20K					
SS-NVMF6-15-20K	MF6	3/8"x24UNF LH	9/16"x18UNF	5,080	0,200		TU-MP6-20K					
SS-NVMF9-15-20K	MF9	9/16"x18UNF LH	13/16"-16UNF	7,925	0,312		TU-MP9-20K					

Part Number	Unit		Dimensions											
		Α	В	С	DI	D2	Е	F	G	Н		J	K	L
SS-NVMF4-15-20K	mm	50,80	25,40	85,85	42,93	30,23	9,65	31,50	76,20	230,12	-	6,35	9,65	25,40
	inch	2,00	I,00	3,38	1,69	1,19	0,38	1,24	3,00	9,06	-	0,25	0,38	1,00
SS-NVMF6-15-20K	mm	50,80	25,40	85,85	65,02	44,45	9,65	31,50	76,20	230,12	-	6,35	12,19	25,40
	inch	2,00	I,00	3,38	2,56	1,75	0,38	1,24	3,00	9,06	-	0,25	0,48	1,00
SS-NVMF9-15-20K	mm	63,50	31,75	130,05	65,02	44,45	12,70	35,05	102,00	261,11	-	8,64	17,27	25,40
	inch	2,50	1,25	5,12	2,56	1,75	0,50	1,38	4,02	10,28	-	0,34	0,68	1,00





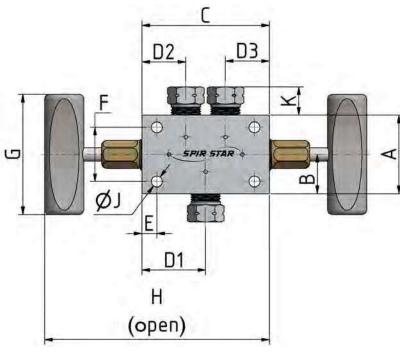


Part Number	Thread	Tube Thread	Screw-in Thread	Or	ifice	Repair	Suitable						
	Description			mm inch		Kit	Tubing						
	Working pressure 1.035 bar / 15.000 psi												
SS-NVNF4-15-15K	NF4		1/4"	6,350	0,250								
SS-NVNF6-15-15K	NF6		3/8"	7,925	0,312								
SS-NVNF8-15-15K	NF8		1/2"	7,925	0,312								

Part Number	Unit							Dimension	ıs					
		Α	В	С	DI	D2	Е	F	G	Н		J	K	L
SS-NVNF4-15-15K	mm	50,80	25,40	85,85	42,93	30,23	9,65	31,50	76,20	230,12	-	6,35	-	25,40
	inch	2,00	I,00	3,38	1,69	1,19	0,38	1,24	3,00	9,06	-	0,25	-	1,00
SS-NVNF6-15-15K	mm	63,50	31,75	130,05	65,02	44,45	12,70	35,05	102,00	261,11	-	8,70	-	25,40
	inch	2,50	1,25	5,12	2,56	1,75	0,50	1,38	4,02	10,28	-	0,34	-	1,00
SS-NVNF8-15-15K	mm	63,50	31,75	130,05	65,02	44,45	12,70	35,05	102,00	261,11	-	8,70	-	31,75
	inch	2,50	1,25	5,12	2,56	1,75	0,50	1,38	4,02	10,28	-	0,34	-	1,25

High-Pressure



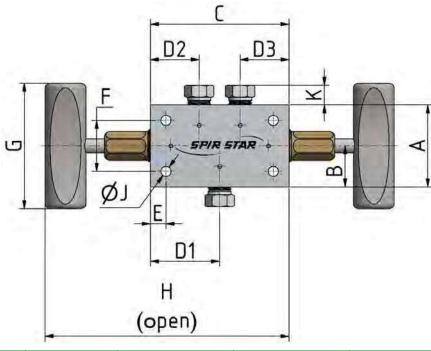


Part Number	Thread	Tube Thread	Screw-in Thread	Or	ifice	Repair	Suitable
	Description			mm	inch	Kit	Tubing
			Working pressure 2.07	70 bar / 30.0	00 psi		
SS-NVHF4-15-30K- QT	HF4	I/4"x28UNF LH	9/16"×18UNF	2,362	0,093		TU-HP4-60K
SS-NVHF6-15-30K- QT	HF6	3/8"x24UNF LH	3/4"-16UNF	3,175	0,125		TU-HP6-60K
SS-NVHF9-15-30K- QT	HF9	9/16"x18UNF LH	I-1/8"×12UNF	3,175	0,125		TU-HP9-60K
			Working pressure 4.14	10 bar / 60.0	00 psi		
SS-NVHF4-15-60K- QT	HF4	I/4"x28UNF LH	9/16"x18UNF	1,575	0,062		TU-HP4-60K
SS-NVHF6-15-60K- QT	HF6	3/8"x24UNF LH	3/4"-16UNF	1,575	0,062		TU-HP6-60K
SS-NVHF9-15-60K- QT	HF9	9/16"x18UNF LH	I-1/8"×12UNF	1,575	0,062		TU-HP9-60K

Part Number	Unit		Dimensions											
		Α	В	С	DI	D2	E	F	G	Н	I	J	K	L
SS-NVHF4-15-30K- QT	mm	50,80	25,40	87,38	43,69	33,27	9,65	35,05	76,20	228,09	-	7,11	14,99	25,40
	inch	2,00	1,00	3,44	1,72	1,31	0,38	1,38	3,00	8,98	-	0,28	0,59	1,00
SS-NVHF4-15-60K- QT	mm	50,80	25,40	87,38	43,69	33,27	9,65	35,05	76,20	228,09	-	7,11	14,99	25,40
	inch	2,00	1,00	3,44	1,72	1,31	0,38	1,38	3,00	8,98	-	0,28	0,59	1,00
SS-NVHF6-15-30K- QT	mm	50,80	25,40	95,25	47,75	33,27	9,65	35,05	76,20	235,97	-	7,11	18,29	25,40
	inch	2,00	I,00	3,75	I,88	1,31	0,38	1,38	3,00	9,29	-	0,28	0,72	I,00
SS-NVHF6-15-60K- QT	mm	50,80	25,40	95,25	47,75	33,27	9,65	35,05	76,20	235,97	-	7,11	18,29	25,40
	inch	2,00	1,00	3,75	1,88	1,31	0,38	1,38	3,00	9,29	-	0,28	0,72	1,00
SS-NVHF9-15-30K- QT	mm	66,55	33,27	104,65	52,32	33,27	9,65	35,05	76,20	245,36	-	7,11	25,40	38,10
	inch	2,62	1,31	4,12	2,06	1,31	0,38	1,38	3,00	9,66	-	0,28	1,00	1,50
SS-NVHF9-15-60K- QT	mm	66,55	33,27	104,65	82,30	33,27	9,65	35,05	76,20	245,36	-	7,11	25,40	38,10
	inch	2,62	1,31	4,12	3,24	1,31	0,38	1,38	3,00	9,66	-	0,28	1,00	1,50

Medium-Pressure



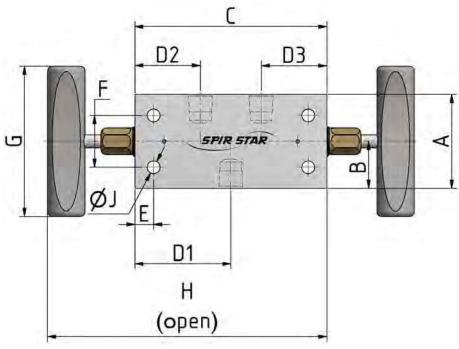


Part Number	Thread		Tube Thr	ead	Screw-ir	Thread		Orific	e	F	Repair		Suitab	le
	Description	on						n	inch		Kit		Tubin	g
				V	Vorking p	ressure I.	380 bar	20.000) psi					
SS-NVMF4-15-20K- QT	MF4	ı	/4"x28UNI	FLH	7/16"-2	.0UNF	3,17	' 5	0,125				TU-MP4-	20K
SS-NVMF6-15-20K- QT	MF6	3	3/8"x24UNF LH		9/16"x1	8UNF	5,08	30	0,200				TU-MP6-	20K
SS-NVMF9-15-20K- QT	MF9	9/	/16"x18UN	IF LH	13/16"-	16UNF	7,92	25	0,312				TU-MP9-	20K
Part Number	Unit						Dimensions		ons					
		Α	В	С	DI	D2	E	F	G	Н	I	J	К	L
SS_NVMF4_L5_20K_														

i ai t i dilibei	Offic		Differsions											
		Α	В	С	DI	D2	E	F	G	Н	l	J	K	L
SS-NVMF4-15-20K- QT	mm	50,80	25,40	85,85	42,93	30,23	9,65	31,50	76,20	230,12	-	6,35	9,65	25,40
	inch	2,00	1,00	3,38	1,69	1,19	0,38	1,24	3,00	9,06	-	0,25	0,38	1,00
SS-NVMF6-15-20K- QT	mm	50,80	25,40	85,85	65,02	44,45	9,65	31,50	76,20	230,12	-	6,35	12,19	25,40
	inch	2,00	1,00	3,38	2,56	1,75	0,38	1,24	3,00	9,06	-	0,25	0,48	1,00
SS-NVMF9-15-20K- QT	mm	63,50	31,75	130,05	65,02	44,45	12,70	35,05	102,00	261,11	-	8,64	17,27	25,40
	inch	2,50	I,25	5,12	2,56	1,75	0,50	1,38	4,02	10,28	-	0,34	0,68	1,00





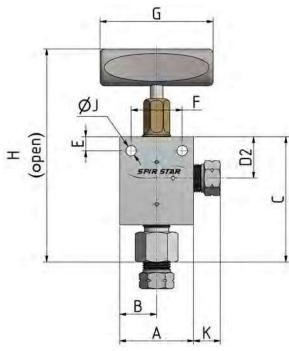


Part Number	Thread	Tube Thread	Screw-in Thread	Orifice		Repair	Suitable
	Description			mm inch		Kit	Tubing
			Working pressure 1.03	5 bar / 15.0	00 psi		
SS-NVNF4-15-15K- QT	NF4		1/4"	6,350	0,250		
SS-NVNF6-15-15K- QT	NF6		3/8"	7,925	0,312		
SS-NVNF8-15-15K- QT	NF8		1/2"	7,925	0,312		

Part Number	Unit		Dimensions											
		Α	В	С	DI	D2	E	F	G	Н	l	J	K	L
SS-NVNF4-15-15K- QT	mm	50,80	25,40	85,85	42,93	30,23	9,65	31,50	76,20	230,12	-	6,35	-	25,40
	inch	2,00	1,00	3,38	1,69	1,19	0,38	1,24	3,00	9,06	-	0,25	-	1,00
SS-NVNF6-15-15K- QT	mm	63,50	31,75	130,05	65,02	44,45	12,70	35,05	102,00	261,11	-	8,70	-	25,40
	inch	2,50	1,25	5,12	2,56	1,75	0,50	1,38	4,02	10,28	-	0,34	-	1,00
SS-NVNF8-15-15K- QT	mm	63,50	31,75	130,05	65,02	44,45	12,70	35,05	102,00	261,11	-	8,70	-	31,75
	inch	2,50	1,25	5,12	2,56	1,75	0,50	1,38	4,02	10,28	-	0,34	-	1,25

High-Pressure (replaceable seat)



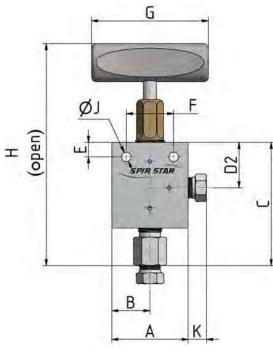


Part Number	Thread	Tube Thread	Screw-in Thread	Ori	ifice	Repair	Suitable
	Description			mm	inch	Kit	Tubing
			Working pressure 2.07	70 bar / 30.0	00 psi		
SS-NVHF4-16-30K	HF4	I/4"x28UNF LH	9/16"×18UNF	2,362	0,093		TU-HP4-60K
SS-NVHF6-16-30K	HF6	3/8"x24UNF LH	3/4"-16UNF	3,175	0,125		TU-HP6-60K
SS-NVHF9-16-30K	HF9	9/16"x18UNF LH	I-1/8"x12UNF	3,175	0,125		TU-HP9-60K
			Working pressure 4.14	10 bar / 60.0	00 psi		
SS-NVHF4-16-60K	HF4	1/4"x28UNF LH	9/16"×18UNF	1,575	0,062		TU-HP4-60K
SS-NVHF6-16-60K	HF6	3/8"x24UNF LH	3/4"-16UNF	1,575	0,062		TU-HP6-60K
SS-NVHF9-16-60K	HF9	9/16"x18UNF LH	I-1/8"x12UNF	1,575	0,062		TU-HP9-60K

Part Number	Unit		Dimensions											
		Α	В	С	DI	D2	E	F	G	Н	L	J	K	L
SS-NVHF4-16-30K	mm	50,80	25,40	79,25	-	28,45	9,65	35,05	76,20	148,08	-	7,11	14,99	25,40
	inch	2,00	1,00	3,12	-	1,12	0,38	1,38	3,00	5,83	-	0,28	0,59	1,00
SS-NVHF4-16-60K	mm	50,80	25,40	87,63	-	33,27	9,65	35,05	76,20	157,23	-	7,11	14,99	25,40
	inch	2,00	1,00	3,45	-	1,31	0,38	1,38	3,00	6,19	-	0,28	0,59	1,00
SS-NVHF6-16-30K	mm	50,80	25,40	86,11	-	28,45	9,65	35,05	76,20	154,69	-	7,11	18,29	25,40
	inch	2,00	1,00	3,39	-	1,12	0,38	1,38	3,00	6,09	-	0,28	0,72	1,00
SS-NVHF6-16-60K	mm	50,80	25,40	95,25	-	33,27	9,65	35,05	76,20	164,85	-	7,11	18,29	25,40
	inch	2,00	1,00	3,75	-	1,31	0,38	1,38	3,00	6,49	-	0,28	0,72	1,00
SS-NVHF9-16-30K	mm	66,55	33,27	97,03	-	30,23	9,65	35,05	76,20	165,61	-	7,11	25,40	38,10
	inch	2,62	1,31	3,82	-	1,19	0,38	1,38	3,00	6,52	-	0,28	1,00	1,50
SS-NVHF9-16-60K	mm	66,55	33,27	101,60	-	33,27	9,65	35,05	76,20	171,20	-	7,11	25,40	38,10
	inch	2,62	1,31	4,00	-	1,31	0,38	1,38	3,00	6,74	-	0,28	1,00	1,50

Medium-Pressure (replaceable seat)



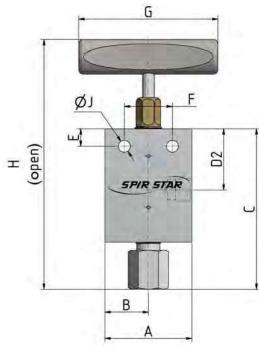


Part Number	Thread	Tube Thread	Screw-in Thread	Orifice		Repair	Suitable
	Description			mm inch		Kit	Tubing
			Working pressure 1.38	0 bar / 20.0	00 psi		
SS-NVMF4-16-20K	MF4	I/4"x28UNF LH	7/16"-20UNF	3,175	0,125		TU-MP4-20K
SS-NVMF6-16-20K	MF6	3/8"x24UNF LH	9/16"x18UNF	5,080	0,200		TU-MP6-20K
SS-NVMF9-16-20K	MF9	9/16"x18UNF LH	13/16"-16UNF	7,925	0,312		TU-MP9-20K

Part Number	Unit						ļ	Dimension	s					
		Α	В	С	DI	D2	E	F	G	Н		J	K	L
SS-NVMF4-16-20K	mm	50,80	25,40	83,82	-	30,23	9,65	31,50	76,20	153,42	-	6,35	9,65	25,40
	inch	2,00	I,00	3,30	-	1,19	0,38	1,24	3,00	6,04	-	0,25	0,38	1,00
SS-NVMF6-16-20K	mm	50,80	25,40	83,82	-	30,23	9,65	31,50	76,20	153,42	-	6,35	12,19	25,40
	inch	2,00	I,00	3,30	-	1,19	0,38	1,24	3,00	6,04	-	0,25	0,48	I,00
SS-NVMF9-16-20K	mm	63,50	31,75	117,60	-	44,45	12,70	35,05	102,00	183,13	-	8,64	17,27	25,40
	inch	2,50	1,25	4,63	-	1,75	0,50	1,38	4,02	7,21	-	0,34	0,68	1,00

NPT (replaceable seat)



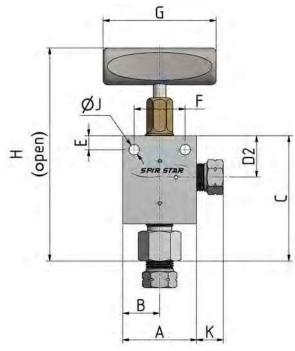


Part Number	Thread	Tube Thread	Screw-in Thread	Orifice		Repair	Suitable				
	Description			mm inch		Kit	Tubing				
Working pressure 1.035 bar / 15.000 psi											
SS-NVNF4-16-15K	NF4		1/4"	6,350	0,250						
SS-NVNF6-16-15K	NF6		3/8"	7,925	0,312						
SS-NVNF8-16-15K	NF8		1/2"	7,925	0,312						

Part Number	r l	Unit						[Dimension	s					
			Α	В	С	DI	D2	Е	F	G	Н	l	J	K	L
SS-NVNF4-16-1	5K r	mm	50,80	25,40	83,82	-	30,23	9,65	31,50	76,20	157,23	-	6,35	-	25,40
	i	inch	2,00	1,00	3,30	-	1,19	0,38	1,24	3,00	6,19	-	0,25	-	1,00
SS-NVNF6-16-1	5K r	mm	63,50	31,75	114,55	-	44,45	12,70	35,05	102,00	180,09	-	8,70	-	25,40
	i	inch	2,50	1,25	4,5 I	-	1,75	0,50	1,38	4,02	7,09	-	0,34	-	1,00
SS-NVNF8-16-1	5K r	mm	63,50	31,75	117,35	-	44,45	12,70	35,05	102,00	182,88	-	8,70	-	38,10
	i	inch	2,50	1,25	4,62	-	1,75	0,50	1,38	4,02	7,20	-	0,34	-	1,50

High-Pressure (replaceable seat)





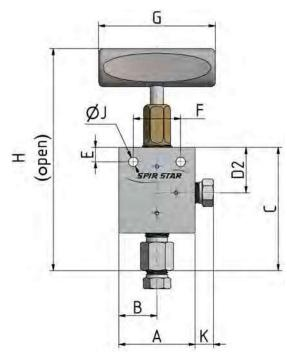
Part Number	Thread	Tube Thread	Screw-in Thread	Ori	ifice	Repair	Suitable
	Description			mm	inch	Kit	Tubing
			Working pressure 2.07	0 bar / 30.0	00 psi		
SS-NVHF4-16-30K- QT	HF4	I/4"x28UNF LH	9/16"×18UNF	2,362	0,093		TU-HP4-60K
SS-NVHF6-16-30K- QT	HF6	3/8"x24UNF LH	3/4"-16UNF	3,175	0,125		TU-HP6-60K
SS-NVHF9-16-30K- QT	HF9	9/16"x18UNF LH	I-1/8"x12UNF	3,175	0,125		TU-HP9-60K
			Working pressure 4.14	l0 bar / 60.0	00 psi		
SS-NVHF4-16-60K- QT	HF4	I/4"x28UNF LH	9/16"x18UNF	1,575	0,062		TU-HP4-60K
SS-NVHF6-16-60K- QT	HF6	3/8"x24UNF LH	3/4"-16UNF	1,575	0,062		TU-HP6-60K
SS-NVHF9-16-60K- QT	HF9	9/16"x18UNF LH	I-1/8"×12UNF	1,575	0,062		TU-HP9-60K

Part Number	Unit							Dimension	ıs					
		Α	В	С	DI	D2	E	F	G	Н	I	J	K	L
SS-NVHF4-16-30K- QT	mm	50,80	25,40	79,25	-	28,45	9,65	35,05	76,20	148,08	-	7,11	14,99	25,40
	inch	2,00	1,00	3,12	-	1,12	0,38	1,38	3,00	5,83	-	0,28	0,59	1,00
SS-NVHF4-16-60K- QT	mm	50,80	25,40	87,63	-	33,27	9,65	35,05	76,20	157,23	-	7,11	14,99	25,40
	inch	2,00	1,00	3,45	-	1,31	0,38	1,38	3,00	6,19	-	0,28	0,59	I,00
SS-NVHF6-16-30K- QT	mm	50,80	25,40	86,11	-	28,45	9,65	35,05	76,20	154,69	-	7,11	18,29	25,40
	inch	2,00	I,00	3,39	-	1,12	0,38	1,38	3,00	6,09	-	0,28	0,72	I,00
SS-NVHF6-16-60K- QT	mm	50,80	25,40	95,25	-	33,27	9,65	35,05	76,20	164,85	-	7,11	18,29	25,40
	inch	2,00	1,00	3,75	-	1,31	0,38	1,38	3,00	6,49	-	0,28	0,72	1,00
SS-NVHF9-16-30K- QT	mm	66,55	33,27	97,03	-	30,23	9,65	35,05	76,20	165,61	-	7,11	25,40	38,10
	inch	2,62	1,31	3,82	-	1,19	0,38	1,38	3,00	6,52	-	0,28	1,00	1,50
SS-NVHF9-16-60K- QT	mm	66,55	33,27	101,60	-	33,27	9,65	35,05	76,20	171,20	-	7,11	25,40	38,10
	inch	2,62	1,31	4,00	-	1,31	0,38	1,38	3,00	6,74	-	0,28	1,00	1,50

Quick Open 2-Way-Angle-Needle Valve

Medium-Pressure (replaceable seat)

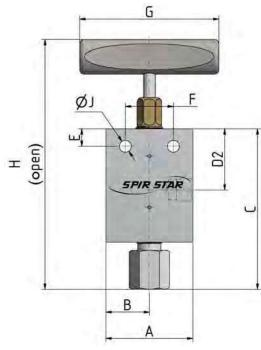




Part Number	Thre	ead	30 25,40 83,8 0 1,00 3,3 30 25,40 83,8 0 1,00 3,3		Screw-ir	Thread		Orific	e	P	lepair		Suitab	le
	Descri	ption					m	m	inch		Kit		Tubin	g
				٧	Vorking p	ressure I	.380 bar	/ 20.000	psi					
SS-NVMF4-16-20K- QT	MF	4	I/4"×28UN	F LH	7/16"-2	0UNF	3,1	75	0,125				TU-MP4-	20K
SS-NVMF6-16-20K- QT	MF	6	3/8"x24UN	F LH	9/16"x1	8UNF	5,08	80	0,200				TU-MP6-	20K
SS-NVMF9-16-20K- QT	MF	9	9/16"x18UN	IF LH	13/16"-	16UNF	7,9	25	0,312				TU-MP9-	20K
Part Number	Unit							Dimensio	ons					
		Α	В	С	DI	D2	E	F	G	Н	1	J	K	L
SS-NVMF4-16-20K- QT	mm	50,80	25,40	83,82	-	30,23	9,65	31,50	76,20	153,42	-	6,35	9,65	25,40
	inch	2,00	1,00	3,30	-	1,19	0,38	1,24	3,00	6,04	-	0,25	0,38	1,00
SS-NVMF6-16-20K- QT	mm	50,80	25,40	83,82	-	30,23	9,65	31,50	76,20	153,42	-	6,35	12,19	25,40
	inch	2,00	1,00	3,30	-	1,19	0,38	1,24	3,00	6,04	-	0,25	0,48	1,00
SS-NVMF9-16-20K- QT	mm	63,50	31,75	117,60	-	44,45	12,70	35,05	102,00	183,13	•	8,64	17,27	25,40
	inch	2,50	1,25	4,63	-	1,75	0,50	1,38	4,02	7,21	·	0,34	0,68	1,00

NPT (replaceable seat)



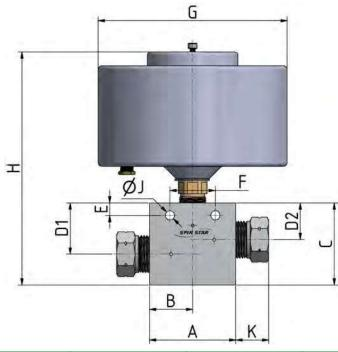


Part Number	Thre	ead	Tube Thr	ead	Screw-ir	n Thread		Orific	е	F	Repair		Suitab	le
	Descri	iption					m	m	inch		Kit		Tubir	ng
				\	W orking p	ressure I	.035 bar	/ 15.000	psi					
SS-NVNF4-16-15K- QT	NF	4			1/-	4"	6,3	50	0,250					
SS-NVNF6-16-15K- QT	NF	6			3/8	8"	7,9	25	0,312					
SS-NVNF8-16-15K- QT	NF	8			1/2	2"	7,9	25	0,312					
Part Number	Unit							Dimensio	ons					
		Α	В	С	DI	D2	E	F	G	Н	I	J	К	L
SS-NVNF4-16-15K- QT	mm	50,80	25,40	83,82	-	30,23	9,65	31,50	76,20	157,23	-	6,35	-	25,40
	inch	2,00	1,00	3,30	-	1,19	0,38	1,24	3,00	6,19	-	0,25	-	1,00
SS-NVNF6-16-15K- QT	mm	63,50	31,75	114,55	-	44,45	12,70	35,05	102,00	180,09	-	8,70	-	25,40
	inch	2,50	1,25	4,5 I	-	1,75	0,50	1,38	4,02	7,09	-	0,34	-	1,00
SS-NVNF8-16-15K- QT	mm	63,50	31,75	117,35	-	44,45	12,70	35,05	102,00	182,88	-	8,70	-	38,10
	inch	2,50	1,25	4,62	_	1,75	0,50	1,38	4,02	7,20	-	0,34	-	1,50

Actuated 2-Way-Straight-Needle Valve

High-Pressure - Normally Open





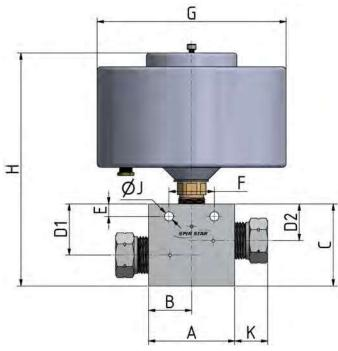
Part Number	Thread	Tube Thread	Screw-in Thread	Ori	ifice	Repair	Suitable
	Description			mm	inch	Kit	Tubing
			Working pressure 2.07	70 bar / 30.0	00 psi		
SS-NVHF4-30K-NO5	HF4	I/4"x28UNF LH	9/16"×18UNF		-	RK-NV-30K-A	TU-HP4-60K
SS-NVHF6-30K-NO5	HF6	3/8"x24UNF LH	3/4"-16UNF		-	RK-NV-30K-A	TU-HP6-60K
SS-NVHF9-30K-NO5	HF9	9/16"x18UNF LH	I-1/8"x12UNF		-	RK-NV-30K-A	TU-HP9-60K
			Working pressure 4.14	10 bar / 60.0	00 psi		
SS-NVHF4-60K-NO5	HF4	1/4"x28UNF LH	9/16"×18UNF		-	RK-NV-60K-A	TU-HP4-60K
SS-NVHF6-60K-NO5	HF6	3/8"x24UNF LH	3/4"-16UNF		-	RK-NV-60K-A	TU-HP6-60K
SS-NVHF9-60K-NO5	HF9	9/16"x18UNF LH	I-1/8"x12UNF		-	RK-NV-60K-A	TU-HP9-60K

Part Number	Unit						ı	Dimensions	s					
		Α	В	С	DI	D2	E	F	G	Н	I	J	K	L
SS-NVHF4-30K-NO5	mm	50,80	25,40	50,80	38,10	28,45	9,65	35,05	-	-	-	7,11	14,99	25,40
	inch	2,00	1,00	2,00	1,50	1,12	0,38	1,38	-	-	-	0,28	0,59	1,00
SS-NVHF4-60K-NO5	mm	50,80	25, 4 0	53,85	42,93	33,27	9,65	35,05	-	-	-	7,11	14,99	25,40
	inch	2,00	1,00	2,12	1,69	1,31	0,38	1,38	-	-	-	0,28	0,59	1,00
SS-NVHF6-30K-NO5	mm	50,80	25,40	50,80	38,10	28,45	9,65	35,05	-	-	-	7,11	18,29	25,40
	inch	2,00	I,00	2,00	I,50	1,12	0,38	1,38	-	-	-	0,28	0,72	1,00
SS-NVHF6-60K-NO5	mm	50,80	25,40	57,15	42,93	33,27	9,65	35,05	-	-	-	7,11	18,29	25,40
	inch	2,00	1,00	2,25	1,69	1,31	0,38	1,38	-	-	-	0,28	0,72	1,00
SS-NVHF9-30K-NO5	mm	66,55	33,27	62,00	39,62	28,45	9,65	35,05	-	-	-	7,11	25,40	38,10
	inch	2,62	1,31	2,44	I,56	1,12	0,38	1,38	-	-	-	0,28	1,00	1,50
SS-NVHF9-60K-NO5	mm	66,55	33,27	63,50	44,45	33,27	9,65	35,05	-	-	-	7,11	25,40	38,10
	inch	2,62	1,31	2,50	1,75	1,31	0,38	1,38	-	-	-	0,28	1,00	1,50

Actuated 2-Way-Straight-Needle Valve

Medium-Pressure - Normally Open

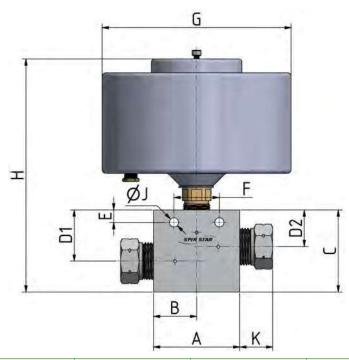




Part Number	Thre	ead	Tube Thre	ead	Screw-ir	Thread		Orif	ice	F	Repair		Suitab	ole
	Descri	ption					mı	m	inch		Kit		Tubir	ng
				,	Working	oressure	690 bar /	10.000) psi					
SS-NVMF9-20K-NO5	MF	9	/16"x18UN	F LH	13/16"-	I6UNF			-	RK-NVNF	8/NF6/MF	9-A	TU-MP9-	-20K
				Working pressure 1.380 bar / 20.000 psi										
SS-NVMF4-20K-NO5	MF4	4	I/4"x28UNI	- LH	7/16"-2	.0UNF			-	RK-NVMF	4/MF6/NF	4-A	TU-MP4	-20K
SS-NVMF6-20K-NO5	MF	5 :	3/8"x24UNI	- LH	9/16"×1	8UNF			=	RK-NVMF	4/MF6/NF	4-A	TU-MP6-	-20K
Part Number	Unit			Dimensions										
		Α	В	С	DI	D2	Е	F	G	н	1	J	K	L
SS-NVMF4-20K-NO5	mm	50,80	25,40	50,80	41,40	30,23	9,65	31,50	0 -	-	-	6,35	9,65	25,40
	inch	2,00	1,00	2,00	1,63	1,19	0,38	1,24	-	-	-	0,25	0,38	1,00
SS-NVMF6-20K-NO5	mm	50,80	25,40	50,80	41,40	30,23	9,65	31,50	0 -	-	-	6,35	12,19	25,40
	inch	2,00	1,00	2,00	1,63	1,19	0,38	1,24	-	-	_	0,25	0,48	1,00
SS-NVMF9-20K-NO5	mm	63,50	31,75	73,15	60,45	44,45	12,70	35,0	5 -	-	-	8,64	17,27	25,40
	inch	2,50	1,25	2,88	2,38	1,75	0,50	1,38	-	-	-	0,34	0,68	1,00

NPT - Normally Open






Part Number	Thre	ead	Tube Thr	ead	Screw-ir	n Thread		Orific	e	F	Repair		Suitab	le
	Descri	ption					m	m	inch		Kit		Tubin	ng
	,			Working pressure 690 bar / 10.000 psi 1/2" - RK-NVNF8/NF6/MF9-A										
SS-NVNF8-15K-NO5	NF	8										9-A		
				V	Vorking p	ressure I	.035 bar	/ 15.000) psi					
SS-NVNF4-15K-NO5	NF	4			1/-	4"			-	RK-NVMF	4/MF6/NF	4-A		
SS-NVNF6-15K-NO5	NF	6			3/8	8"			-	rk-nvnf	8/NF6/MF	9 - A		
Part Number	Unit			3/8" - RK-NVNF8/NF6/MF9-A Dimensions										
		Α	В	С	DI	D2	E	F	G	Н	l I	J	K	L
SS-NVNF4-15K-NO5	mm	50,80	25,40	50,80	41,28	30,20	9,70	31,50	-	-	-	6,40	-	25,40
	inch	2,00	1,00	2,00	1,63	1,19	0,38	1,24	-	-	-	0,25	-	1,00
SS-NVNF6-15K-NO5	mm	63,50	31,80	73,20	60,40	44,50	12,70	35,00	-	-	-	8,70	-	25,40
	inch	2,50	1,25	2,88	2,38	1,75	0,50	1,38	-	-	-	0,34	-	1,00
SS-NVNF8-15K-NO5	mm	63,50	31,80	76,20	60,40	44,50	12,70	35,00	-	-	-	8,70	-	31,60
	inch	2,50	1,25	3,00	2,38	1,75	0,50	1,38	-	-	-	0,34	-	1,24

Actuated 2-Way-Straight-Needle Valve

High-Pressure - Normally Closed





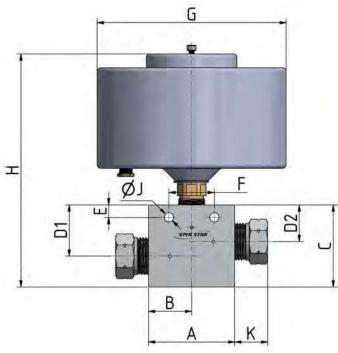
Part Number	Thread	Tube Thread	Screw-in Thread	Ori	ifice	Repair	Suitable
	Description			mm	inch	Kit	Tubing
			Working pressure 2.07	70 bar / 30.0	00 psi		
SS-NVHF4-30K-NC5	HF4	I/4"x28UNF LH	9/16"×18UNF		-	RK-NV-30K-A	TU-HP4-60K
SS-NVHF6-30K-NC5	HF6	3/8"x24UNF LH	3/4"-16UNF		-	RK-NV-30K-A	TU-HP6-60K
SS-NVHF9-30K-NC5	HF9	9/16"x18UNF LH	I-1/8"x12UNF		-	RK-NV-30K-A	TU-HP9-60K
			Working pressure 4.14	10 bar / 60.0	00 psi		
SS-NVHF4-60K-NC5	HF4	1/4"x28UNF LH	9/16"×18UNF		-	RK-NV-60K-A	TU-HP4-60K
SS-NVHF6-60K-NC5	HF6	3/8"x24UNF LH	3/4"-16UNF		-	RK-NV-60K-A	TU-HP6-60K
SS-NVHF9-60K-NC5	HF9	9/16"x18UNF LH	I-1/8"x12UNF		-	RK-NV-60K-A	TU-HP9-60K

Part Number	Unit						I	Dimensions	5					
		Α	В	С	DI	D2	E	F	G	Н	I	J	K	L
SS-NVHF4-30K-NC5	mm	50,80	25,40	50,80	38,10	28,45	9,65	35,05	-	-	-	7,11	14,99	25,40
	inch	2,00	I,00	2,00	1,50	1,12	0,38	1,38	-	-	-	0,28	0,59	1,00
SS-NVHF4-60K-NC5	mm	50,80	25,40	53,85	42,93	33,27	9,65	35,05	=	1	-	7,11	14,99	25,40
	inch	2,00	1,00	2,12	1,69	1,31	0,38	1,38	-	ı	-	0,28	0,59	1,00
SS-NVHF6-30K-NC5	mm	50,80	25,40	50,80	38,10	28,45	9,65	35,05	-	-	-	7,11	18,29	25,40
	inch	2,00	I,00	2,00	I,50	1,12	0,38	1,38	-	-	-	0,28	0,72	1,00
SS-NVHF6-60K-NC5	mm	50,80	25,40	57,15	42,93	33,27	9,65	35,05	-	-	-	7,11	18,29	25,40
	inch	2,00	1,00	2,25	1,69	1,31	0,38	1,38	-		-	0,28	0,72	1,00
SS-NVHF9-30K-NC5	mm	66,55	33,27	62,00	39,62	28,45	9,65	35,05	-		-	7,11	25,40	38,10
	inch	2,62	1,31	2,44	I,56	1,12	0,38	1,38	-		-	0,28	1,00	1,50
SS-NVHF9-60K-NC5	mm	66,55	33,27	63,50	44,45	33,27	9,65	35,05	=	1	-	7,11	25,40	38,10
	inch	2,62	1,31	2,50	1,75	1,31	0,38	1,38	-	-	-	0,28	1,00	1,50

Actuated 2-Way-Straight-Needle Valve

Medium-Pressure - Normally Closed

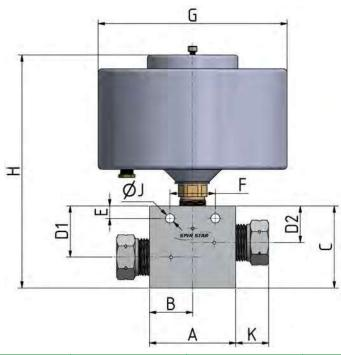




D. Al. I	-		T . T.			T1 1							6	
Part Number	Thre	ead	Tube Thre	ead	Screw-ir	n Thread		Orif	ice	'	Repair		Suitab	le
	Descri	ption					m	m	inch		Kit		Tubir	ıg
					Working	pressure	690 bar /	10.00) psi					
SS-NVMF9-10K-NC5	MF	9 '	9/16"×18UN	F LH	13/16"-	16UNF			-	RK-NVNF	8/NF6/MF	9-A	TU-MP9-	-20K
				V	Vorking p	ressure I	.380 bar	/ 20.00	0 psi					
SS-NVMF4-20K-NC5	MF	4	I/4"x28UNI	- LH	7/16"-2	.0UNF			-	RK-NVMF	4/MF6/NF	4 - A	TU-MP4	-20K
SS-NVMF6-20K-NC5	MF	6	3/8"×24UNI	- LH	9/16"x	18UNF			-	RK-NVMF	4/MF6/NF	4-A	TU-MP6-	-20K
Part Number	Unit		Dimensions											
		Α	В	С	DI	D2	E	F	G	Н	1	J	K	L
SS-NVMF4-20K-NC5	mm	50,80	25,40	50,80	41,40	30,23	9,65	31,5	0 -	-	-	6,35	9,65	25,40
	inch	2,00	1,00	2,00	1,63	1,19	0,38	1,24	-	-	-	0,25	0,38	1,00
SS-NVMF6-20K-NC5	mm	50,80	25,40	50,80	41,40	30,23	9,65	31,5	0 -	-	-	6,35	12,19	25,40
	inch	2,00	1,00	2,00	1,63	1,19	0,38	1,24	-	-	-	0,25	0,48	1,00
SS-NVMF9-10K-NC5	mm	63,50	31,75	73,15	60,45	44,45	12,70	35,0	5 -	-	-	8,64	17,27	25,40
	inch	2,50	1,25	2,88	2,38	1,75	0,50	1,38	-	-	-	0,34	0,68	1,00

NPT - Normally Closed






Part Number	Thre	ead	Tube Thr	ead	Screw-ir	n Thread		Orific	e	F	Repair		Suitable		
	Descri	ption					m	m	inch		Kit		Tubing		
				,	Working	pressure	690 bar /	10.000	psi						
SS-NVNF8-15K-NC5	NF	8			1/2"				-	RK-NVNF	8/NF6/MF	9-A			
				٧	Vorking p	ressure I	.035 bar	/ 15.000) psi						
SS-NVNF4-15K-NC5	NF	4			1/4"			-		RK-NVMF4/MF6/NF4-A					
SS-NVNF6-15K-NC5	NF	6			3/8	8"			-	RK-NVNF	8/NF6/MF	9 - A			
Part Number	Unit							Dimensi	ons						
		Α	В	С	DI	D2	Е	F	G	Н	1	J	К	L	
SS-NVNF4-15K-NC5	mm	50,80	25,40	50,80	41,28	30,20	9,70	31,50	-	-	-	6,40	-	25,40	
	inch	2,00	1,00	2,00	1,63	1,19	0,38	1,24	-	-	-	0,25	-	1,00	
SS-NVNF6-15K-NC5	mm	63,50	31,80	73,20	60,40	44,50	12,70	35,00	-	-	-	8,70	-	25,40	
	inch	2,50	1,25	2,88	2,38	1,75	0,50	1,38	-	-	-	0,34	-	1,00	
SS-NVNF8-15K-NC5	mm	63,50	31,80	76,20	60,40	44,50	12,70	35,00	-	-	-	8,70	-	31,60	
	inch	2,50	1,25	3,00	2,38	1,75	0,50	1,38	-	-	-	0,34	-	1,24	

Actuated 2-Way-Straight-Needle Valve

High-Pressure - Double Acting





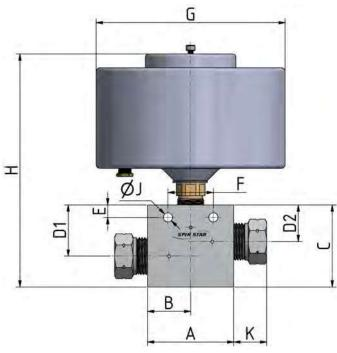
Part Number	Thread	Tube Thread	Screw-in Thread	Ori	Orifice Repair		Suitable
	Description			mm	inch	Kit	Tubing
	•		Working pressure 2.07	70 bar / 30.0	00 psi		
SS-NVHF4-30K-DA5	HF4	I/4"x28UNF LH	9/16"×18UNF		-	RK-NV-30K-A	TU-HP4-60K
SS-NVHF6-30K-DA5	HF6	3/8"x24UNF LH	3/4"-16UNF		-	RK-NV-30K-A	TU-HP6-60K
SS-NVHF9-30K-DA5	HF9	9/16"x18UNF LH	I-1/8"x12UNF		-	RK-NV-30K-A	TU-HP9-60K
			Working pressure 4.14	10 bar / 60.0	00 psi		
SS-NVHF4-60K-DA5	HF4	1/4"x28UNF LH	9/16"×18UNF		-	RK-NV-60K-A	TU-HP4-60K
SS-NVHF6-60K-DA5	HF6	3/8"x24UNF LH	3/4"-16UNF		-	RK-NV-60K-A	TU-HP6-60K
SS-NVHF9-60K-DA5	HF9	9/16"x18UNF LH	I-1/8"x12UNF		-	RK-NV-60K-A	TU-HP9-60K

Part Number	Unit						ı	Dimensions	s					
		Α	В	С	DI	D2	E	F	G	Н	1	J	K	L
SS-NVHF4-30K-DA5	mm	50,80	25,40	50,80	38,10	28,45	9,65	35,05	-	-	-	7,11	14,99	25,40
	inch	2,00	I,00	2,00	1,50	1,12	0,38	1,38	-	-	-	0,28	0,59	1,00
SS-NVHF4-60K-DA5	mm	50,80	25, 4 0	53,85	42,93	33,27	9,65	35,05	-	-	-	7,11	14,99	25,40
	inch	2,00	1,00	2,12	1,69	1,31	0,38	1,38	-	-	-	0,28	0,59	1,00
SS-NVHF6-30K-DA5	mm	50,80	25,40	50,80	38,10	28,45	9,65	35,05	-	-	-	7,11	18,29	25,40
	inch	2,00	I,00	2,00	I,50	1,12	0,38	1,38	-	-	-	0,28	0,72	1,00
SS-NVHF6-60K-DA5	mm	50,80	25,40	57,15	42,93	33,27	9,65	35,05	-	-	-	7,11	18,29	25,40
	inch	2,00	I,00	2,25	1,69	1,31	0,38	1,38	-	-	-	0,28	0,72	1,00
SS-NVHF9-30K-DA5	mm	66,55	33,27	62,00	39,62	28,45	9,65	35,05	-	-	-	7,11	25,40	38,10
	inch	2,62	1,31	2,44	I,56	1,12	0,38	1,38	-	-	-	0,28	1,00	1,50
SS-NVHF9-60K-DA5	mm	66,55	33,27	63,50	44,45	33,27	9,65	35,05	-	-	-	7,11	25,40	38,10
	inch	2,62	1,31	2,50	1,75	1,31	0,38	1,38	-	-	-	0,28	1,00	1,50

Actuated 2-Way-Straight-Needle Valve

Medium-Pressure - Double Acting

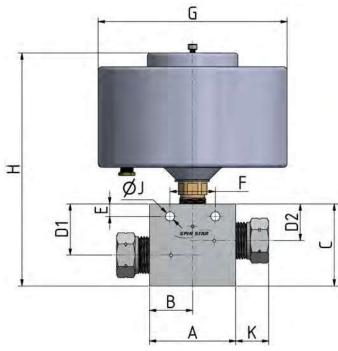




Part Number	Thre	ead	Tube Thr	ead	Screw-ir	n Thread		Orif	ice	Repair			Suitable	
	Descri	ption					mı	mm inch		Kit			Tubing	
	''				Working	pressure	690 bar /	10.000) psi					
SS-NVMF9-20K-DA5	MF	9 9	9/16"×18UN	IF LH	13/16"-16UNF				-	RK-NVNF8/NF6/MF9-A			TU-MP9-20K	
				٧	Vorking p	ressure I	.380 bar	/ 20.00	0 psi					
SS-NVMF4-20K-DA5	MF-	4	I/4"x28UN	F LH	7/16"-20UNF				-	RK-NVMF4/MF6/NF4-A			TU-MP4-20K	
SS-NVMF6-20K-DA5	MF	6	3/8"x24UN	F LH	9/16"x18UNF				-	RK-NVMF4/MF6/NF4-A			TU-MP6-20K	
Part Number	Unit							Dimens	sions					
		Α	В	С	DI	D2	Е	F	G	Н	l I	J	K	L
SS-NVMF4-20K-DA5	mm	50,80	25,40	50,80	41,40	30,23	9,65	31,5	0 -	-	-	6,35	9,65	25,40
	inch	2,00	1,00	2,00	1,63	1,19	0,38	1,24	-	-	-	0,25	0,38	1,00
SS-NVMF6-20K-DA5	mm	50,80	25,40	50,80	41,40	30,23	9,65	31,5	0 -	-	-	6,35	12,19	25,40
	inch	2,00	1,00	2,00	1,63	1,19	0,38	1,24	-	-	-	0,25	0,48	1,00
SS-NVMF9-20K-DA5	mm	63,50	31,75	73,15	60,45	44,45	12,70	35,0	5 -	-	-	8,64	17,27	25,40
	inch	2,50	1,25	2,88	2,38	1,75	0,50	1,38	-	-	-	0,34	0,68	1,00

NPT - Double Acting





											_				
Part Number	Thre	ead	Tube Thr	ead	Screw-in Thread			Orifice			Repair			Suitable	
	Descri	ption					m	mm inch			Kit		Tubing		
				,	Working	pressure	690 bar /	10.000) psi						
SS-NVNF8-15K-DA5	NF	8			I/2"				-	RK-NVN	9-A				
				٧	Vorking p	ressure I	.035 bar	/ 15.00	0 psi						
SS-NVNF4-15K-DA5	NF	4			I/4"				-	RK-NVMF4/MF6/NF4-A					
SS-NVNF6-15K-DA5	NF	6			3/8"				-	- RK-NVNF8/NF6/MF9-A					
Part Number	Unit							Dimens	ensions						
		Α	В	С	DI	D2	E	F	G	Н	1	J	K	L	
SS-NVNF4-15K-DA5	mm	50,80	25,40	50,80	41,28	30,20	9,70	31,5	0 -	-	-	6,40	-	25,40	
	inch	2,00	1,00	2,00	1,63	1,19	0,38	1,24	-	-	-	0,25	-	1,00	
SS-NVNF6-15K-DA5	mm	63,50	31,80	73,20	60,40	44,50	12,70	35,0	0 -	-	-	8,70	-	25,40	
	inch	2,50	1,25	2,88	2,38	1,75	0,50	1,38	-	-	-	0,34	-	1,00	
SS-NVNF8-15K-DA5	mm	63,50	31,80	76,20	60,40	44,50	12,70	35,0	0 -	-	-	8,70	-	31,60	
	inch	2,50	1,25	3,00	2,38	1,75	0,50	1,38	-	-	-	0,34	-	1,24	